VENTURA COUNTY

CONSOLIDATED ANNUAL PERFORMANCE AND EVALUATION FY 2021-2022

Ventura County CDBG Entitlement Area, Emergency Solutions Grant Grantee, HOME Participating Jurisdiction and HOME Consortium





COUNTY OF VENTURA
COMMUNITY DEVELOPMENT DIVISION
COUNTY EXECUTIVE OFFICE

800 S. Victoria Avenue, L#1940 Ventura, CA 93001

CR-05 - Goals and Outcomes

Progress the jurisdiction has made in carrying out its strategic plan and its action plan. 91.520(a)

This could be an overview that includes major initiatives and highlights that were proposed and executed throughout the program year.

Goals:

- Improve the Supply of Affordable Housing
- Enhance Economic Stability
- Increase Social Services
- Work to End Homelessness.
- Create Quality Neighborhoods
- Effective Administration

The goal of Improving the Supply of Affordable Housing was met during the reporting period through the completion of three units of HOME-assisted housing in a 50-unit senior affordable housing complex, Willett Ranch, that was funded during the 2019-20 Action Plan.

The San Pedro affordable homeowner development project that was funded with 2019-20 funding is anticipated to have residents move in during summer 2022. It includes five constructed homes, one of which is a HOME assisted project. The project was not completed per the definition at 24 CFR §92.2 so its completion will be reported in the 2022-23 CAPER.

People's Place, an affordable housing development, that was funded during the 2021-22 Action Plan began construction in 2021-22. The project will have seven units of HOME-assisted housing in a 68 unit affordable housing complex. Another affordable housing development, Villages at Westview Phase II, funded during the 2018-19 Action Plan also began construction in 2021-22. This project will have five units of HOME-assisted housing in a 50-unit senior affordable housing complex.

Improving the Supply of Affordable Housing also included housing rehabilitation and code enforcement. Although the homeowner housing rehabilitation goal was not met (only three out of a goal of 15 units were rehabilitated), 159% of the code enforcement goal was met.

The goal of providing Direct Financial Assistance to 12 Homebuyers was also missed, with only one low-to-moderate income household receiving assistance. Although several households were deemed eligible, the spike in interest rates has impacted purchase prices, making their dreams of homeownership even more difficult to realize.

For the goal of Economic Development, which is carried over from the prior year, a total of seven businesses were served in the current program year. In combination with the six businesses served during the prior year, for 13 businesses total, the overall goal of 17 businesses was 76% achieved. It should be noted these 13 businesses encompass training provided to 24 residents with 25 jobs being sustained.

Social Services consisted of domestic violence education, youth services, a food pantry, and supportive housing. Collectively, these activities achieved 93% of their goals, with decreased accomplishments primarily affected by the impact of coronavirus.

Services to the Homeless were provided using CDBG and CDBG-CV. CDBG was used for homeless shelter services, meeting 75% of our annual goal. The main obstacle for shelter service performance is that a very small, but enthusiastic local non-profit (Spirit of Santa Paula) has been single-handedly and very passionately attempting to meet their overly ambitious goal. CDBG-CV was used to support non-congregate shelter for the non-FEMA funded recuperative care program.

The goal of Creating Quality Neighborhoods was nearly achieved (82%) by funding the eighth and final lease payment for Fillmore's fire engine. One other project funded in the current year, the rehabilitation of a wastewater treatment plant in Saticoy, is ongoing and expects to be completed next program year. The expansion of the Fillmore Library, funded in a prior year, is also nearly complete.

Administration was funded with CDBG, CDBG-CV and HOME administrative allowances, which do not set goals or report beneficiaries. Fair housing services were funded with CDBG administrative allowances.

See more details in Attachment 1.

Comparison of the proposed versus actual outcomes for each outcome measure submitted with the consolidated plan and explain, if applicable, why progress was not made toward meeting goals and objectives. 91.520(g)

Categories, priority levels, funding sources and amounts, outcomes/objectives, goal outcome indicators, units of measure, targets, actual outcomes/outputs, and percentage completed for each of the grantee's program year goals.

Goal	Category	Source / Amount	Indicator	Unit of Measure	Expected - Strategic Plan	Actual – Strategic Plan	Percent Complete	Expected - Program Year	Actual – Program Year	Percent Complete
Create Quality Neighborhoods	Non-Housing Community Development	CDBG:	Public Facility or Infrastructure Activities other than Low/Moderate Income Housing Benefit	Persons Assisted	33020	16510	50.00%	20100	16510	82.14%
Effective Administration	Administration	CDBG: \$ / HOME: \$ / ESG: \$	Other	Other	5	0	0.00%	1	1	100.00%
Enhance Economic Stability	Non-Housing Community Development	CDBG:	Businesses assisted	Businesses Assisted	50	7	14.00%	0	7	
Improve the Supply of Affordable Housing	Affordable Housing	CDBG: \$ / HOME: \$ / ESG: \$0	Rental units constructed	Household Housing Unit	106	0	0.00%	9	3	33.33%
Improve the Supply of Affordable Housing	Affordable Housing	CDBG: \$ / HOME: \$ / ESG: \$0	Rental units rehabilitated	Household Housing Unit	250	0	0.00%			

Improve the Supply of Affordable Housing	Affordable Housing	CDBG: \$ / HOME: \$ / ESG: \$0	Homeowner Housing Added	Household Housing Unit	4	0	0.00%			
Improve the Supply of Affordable Housing	Affordable Housing	CDBG: \$ / HOME: \$ / ESG: \$0	Homeowner Housing Rehabilitated	Household Housing Unit	5	3	60.00%	15	3	20.00%
Improve the Supply of Affordable Housing	Affordable Housing	CDBG: \$ / HOME: \$ / ESG: \$0	Direct Financial Assistance to Homebuyers	Households Assisted	0	0		12	1	8.33%
Improve the Supply of Affordable Housing	Affordable Housing	CDBG: \$ / HOME: \$ / ESG: \$0	Housing Code Enforcement/Foreclosed Property Care	Household Housing Unit	5000	0	0.00%	225	358	159.11%
Increase Social Services	Non-Homeless Special Needs	CDBG:	Public service activities other than Low/Moderate Income Housing Benefit	Persons Assisted	22975	2774	12.07%	2980	2774	93.09%
Increase Social Services	Non-Homeless Special Needs	CDBG:	Homeless Person Overnight Shelter	Persons Assisted	0	0		0	0	
Increase Social Services	Non-Homeless Special Needs	CDBG:	Overnight/Emergency Shelter/Transitional Housing Beds added	Beds	0	0		0	0	

Work to End Homelessness	Homeless	CDBG: \$ / ESG: \$	Tenant-based rental assistance / Rapid Rehousing	Households Assisted	82	0	0.00%			
Work to End Homelessness	Homeless	CDBG: \$ / ESG: \$	Homeless Person Overnight Shelter	Persons Assisted	142	182	128.17%	242	182	75.21%
Work to End Homelessness	Homeless	CDBG: \$ / ESG: \$	Homelessness Prevention	Persons Assisted	257	0	0.00%			

Table 1 - Accomplishments - Program Year & Strategic Plan to Date

Assess how the jurisdiction's use of funds, particularly CDBG, addresses the priorities and specific objectives identified in the plan, giving special attention to the highest priority activities identified.

Each year, the Ventura County Entitlement Area and each entitlement jurisdiction separately prepare and submit a Consolidated Annual Performance and Evaluation Report (CAPER) to HUD, which reports upon the progress each jurisdiction made towards the goals set forth in the 2020-24 Regional Consolidated Plan. Due to the creation of the Ventura County HOME Consortium in 2020, each Entitlement Area continues to report individually on their CDBG activities, while all HOME activities for the HOME Consortium (Ventura County Entitlement Area and the Cities of Camarillo, Simi Valley and Thousand Oaks) are reported in this CAPER. A more complete understanding of the 2020-24 Regional Consolidated Plan accomplishments achieved to-date may be obtained by combining the results reported by the County EA and each of the four entitlement jurisdictions.

CDBG funds were used to address high priority needs as follows:

- Housing Support and Stability: \$22,293 was used for our fair housing services contractor.
- Homeownership Opportunities: \$25,000 was expended for a Down Payment Assistance program for low- to moderate-income households.
- Rehabilitation and Preservation of Existing Housing Units: \$46,662 was expended for a homeowner repair program; \$26,352 was

expended in support of a code enforcement program.

- Social Services: \$80,000 was expended for three different social services activities.
- Homelessness: \$92,273 was expended in support of homeless services programs.
- Remaining expenditures were for low-priority needs activities such as micro-business training, youth services, and infrastructure improvements in low- to moderate-income areas, as well as administrative expenses.

HOME funds were awarded to a 50-unit affordable housing project with five HOME-assisted units, which was not completed during the reporting period due to the lengthy nature of affordable housing development; however, three units of HOME-assisted affordable housing in a 50-unit senior affordable housing development, funded during previous Action Plans, was completed during the reporting period.

Federal ESG funding was not received in this program year.

CR-10 - Racial and Ethnic composition of families assisted

Describe the families assisted (including the racial and ethnic status of families assisted). 91.520(a)

	CDBG	HOME	ESG
White	2,568	3	0
Black or African American	14	0	0
Asian	12	0	0
American Indian or American Native	272	0	0
Native Hawaiian or Other Pacific Islander	1	0	0
Total	2,867	3	0
Hispanic	2,517	0	0
Not Hispanic	350	3	0

Table 2 – Table of assistance to racial and ethnic populations by source of funds

Narrative

The CDBG numbers in Table 2 do not include acquisition and housing related activities, nor an additional five race categories required to be collected for CDBG. After incorporating these other groups, a total of 2,980 persons were served with CDBG, of which 2,667 reported their ethnicity as Hispanic. A total of 4 households were served, 3 of which identify as Hispanic.

In addition, 77 individuals were assisted with CDBG-CV funds, of which 29 reported their ethnicity as Hispanic.

There were no active County ESG subrecipient projects during the reporting period. The only ESG funding received during this program year was passed through the State of California Housing and Community Development department to the Ventura County Continuum of Care.

CR-15 - Resources and Investments 91.520(a)

Identify the resources made available

Source of Funds	Source	Resources Made	Amount Expended
		Available	During Program Year
CDBG	public - federal	1,910,420	1,062,427
HOME	public - federal	1,491,022	616,693
ESG	public - federal	0	0

Table 3 - Resources Made Available

Narrative

Program year expenditures have been updated for CDBG to reflect correct amounts. In addition, \$244,133 of CDBG-CV funds, made available in a prior program year, were expended during the current program year.

Identify the geographic distribution and location of investments

Target Area	Planned Percentage of Allocation	Actual Percentage of Allocation	Narrative Description

Table 4 – Identify the geographic distribution and location of investments

Narrative

The Ventura County Entitlement Area did not identify any geographic target areas.

CDBG program funds were allocated to programs within the Entitlement Area (Fillmore, Moorpark, Ojai, Port Hueneme, and Santa Paula) and the unincorporated area according to the three-year Cooperation Agreements that address geographic distribution and programmatic use of funds.

HOME funds are distributed to projects that are responsive to priority needs, are timely, and meet other evaluation factors that indicate a strong probability that the project will come to fruition. HOME funds must be used for eligible projects within the Ventura County HOME Consortium's boundaries (Entitlement Area plus the Cities of Thousand Oaks, Simi Valley and Camarillo), or for joint projects within the boundaries of contiguous local jurisdictions which serve residents from both jurisdictions. To the extent possible, efforts are made to allocate funding to projects located in each of the HOME Consortium communities.

One project was completed during the reporting period, located in the City of Ventura. Additionally, one home-owner project located in the City of Port Hueneme completed construction and three of the four developed homes were purchased by residents. However the project was not completed per the definition at 24 CFR §92.2 or closed-out during the program year so its completion will be reported in

the 2021-22 CAPER. As of the end of the reporting period, two HOME-assisted projects, located in the Cities of Ventura and Santa Paula were in construction and one project had a reservation of HOME funds and is in predevelopment, to be located in the City of Fillmore.

No ESG funds were awarded for 2021-2022.

Leveraging

Explain how federal funds leveraged additional resources (private, state and local funds), including a description of how matching requirements were satisfied, as well as how any publicly owned land or property located within the jurisdiction that were used to address the needs identified in the plan.

HOME Program

FY2020-21 HOME funds were preliminarily reserved to Fillmore Terrace, which is expected to leverage more than \$30 million in other private, state and local funds. FY2021-22 HOME funds for People's Place and Westview II each leveraged more than \$35 million in private, state and local funds.

ESG Program

No ESG funds were awarded for 2021-2022.

Publicly Owned Land

The County of Ventura owns property throughout the County, most of which is currently used to house County operations or is deed-restricted, limiting its feasibility for new uses. The County has been evaluating the land it owns, as it becomes available, for the purpose of providing affordable housing and will continue to consider land that is deemed as surplus for the needs identified in the Regional Consolidated Plan. Additionally, the County's Behavioral Health Department issued a Request for Qualifications and selected a development team to develop a County-owned property with a 50-unit affordable housing project for seniors, with a set-aside of permanent supportive housing units for seniors with mental illness who are experiencing homelessness. Construction is expected to begin in 2022 and be completed in 2023.

HOME Match, Program Income and MBE/WBE Report

Data reported reflects the Federal Fiscal Year (10/1/2021 – 9/30/22) received to-date. Per the waiver of matching contribution requirements under the U.S. Department of Housing and Urban Development Memorandum date September 21, 2021, titled "Additional Revision, and Extension of December 2020 and April 2020 Memorandum-Availability of Waivers and Suspensions of the HOME Program Requirements in Response to COVID-19 Pandemic", HUD relieved PJs of the need to identify matching contributions to HOME projects for funds expended between 10/1/2019 and September 30, 2022. Despite the waiver, match was realized during the program year.

Fiscal Year Summary – HOME Match					
1. Excess match from prior Federal fiscal year	21,053,693				
2. Match contributed during current Federal fiscal year	35,716				
3. Total match available for current Federal fiscal year (Line 1 plus Line 2)	21,089,410				
4. Match liability for current Federal fiscal year	0				
5. Excess match carried over to next Federal fiscal year (Line 3 minus Line 4)	21,089,410				

Table 5 – Fiscal Year Summary - HOME Match Report

	Match Contribution for the Federal Fiscal Year								
Project No. or Other ID	Date of Contribution	Cash (non-Federal sources)	Foregone Taxes, Fees, Charges	Appraised Land/Real Property	Required Infrastructure	Site Preparation, Construction Materials, Donated labor	Bond Financing	Total Match	
People's									
Place	03/03/2022	35,716	0	0	0	0	0	35,716	

Table 6 – Match Contribution for the Federal Fiscal Year

HOME MBE/WBE report

Program Income – Enter the program amounts for the reporting period							
Balance on hand at begin-ning of reporting period \$	Amount received during reporting period \$	Total amount expended during reporting period \$	Amount expended for TBRA \$	Balance on hand at end of reporting period \$			
55,650	15,000	70,650	0	0			

Table 7 – Program Income

	Total	1	Minority Busin	ess Enterprises	White Non-	
		Alaskan Native or American Indian	Asian or Pacific Islander	Black Non- Hispanic	Hispanic	Hispanic
Contracts				_		
Dollar						
Amount	47,658,416	0	0	0	0	47,658,416
Number	2	0	0	0	0	2
Sub-Contrac	cts					
Number	47	0	0	0	3	44
Dollar						
Amount	26,978,638	0	0	0	1,303,550	25,675,088
	Total	Women Business Enterprises	Male			
Contracts						
Dollar						
Amount	47,658,416	0	47,658,416			
Number	2	0	2			
Sub-Contrac	cts					
Number	47	3	44			
Dollar						

Table 8 - Minority Business and Women Business Enterprises

2,153,604

26,978,638

Amount

Minority Owners of Rental Property – Indicate the number of HOME assisted rental property owners and the total amount of HOME funds in these rental properties assisted								
	Total		Minority Pro	perty Owners		White Non-		
		Alaskan Asian or Black Non- Hispanic Hispanic Native or Pacific Hispanic American Islander Indian						
Number	0	0	0	0	0	0		
Dollar Amount	0	0	0	0	0	0		

Table 9 – Minority Owners of Rental Property

Relocation and Real Property Acquisition – Indicate the number of persons displaced, the cost of relocation payments, the number of parcels acquired, and the cost of acquisition

Parcels Acquired	0	0
Businesses Displaced	0	0
Nonprofit Organizations		
Displaced	0	0
Households Temporarily		
Relocated, not Displaced	0	0

Households	Total	Minority Property Enterprises				White Non-
Displaced		Alaskan Native or American Indian	Asian or Pacific Islander	Black Non- Hispanic	Hispanic	Hispanic
Number	0	0	0	0	0	0
Cost	0	0	0	0	0	0

Table 10 – Relocation and Real Property Acquisition

CR-20 - Affordable Housing 91.520(b)

Evaluation of the jurisdiction's progress in providing affordable housing, including the number and types of families served, the number of extremely low-income, low-income, moderate-income, and middle-income persons served.

	One-Year Goal	Actual
Number of Homeless households to be		
provided affordable housing units	2	3
Number of Non-Homeless households to be		
provided affordable housing units	22	4
Number of Special-Needs households to be		
provided affordable housing units	0	0
Total	24	7

Table 11 - Number of Households

	One-Year Goal	Actual
Number of households supported through		
Rental Assistance	0	0
Number of households supported through		
The Production of New Units	9	3
Number of households supported through		
Rehab of Existing Units	15	3
Number of households supported through		
Acquisition of Existing Units	0	1
Total	24	7

Table 12 - Number of Households Supported

Discuss the difference between goals and outcomes and problems encountered in meeting these goals.

Because the development of affordable housing is a lengthy process, the project that was identified in the FY2020-21 Annual Action Plan to receive an allocation of HOME funding was not completed before the end of the program year. One HOME new construction affordable housing development, funded in previous year's Action Plans, was completed and included three (3) HOME-assisted units for extremely low-income households experiencing homelessness and all. These units are reported in the tables above.

No homeownership projects were funded or completed using HOME funds during the reporting period.

No ESG funds were awarded for 2021-2022.

Discuss how these outcomes will impact future annual action plans.

Due to the nature of affordable housing development, it is very challenging to commit funds to a project and complete construction before the end of a single program year. Thus, it is anticipated that housing developments funded in any given Annual Action Plan year will be carried over and completed in subsequent year's Consolidated Annual Performance and Evaluation Reports (CAPER).

Include the number of extremely low-income, low-income, and moderate-income persons served by each activity where information on income by family size is required to determine the eligibility of the activity.

Number of Households Served	CDBG Actual	HOME Actual
Extremely Low-income	2	3
Low-income	0	0
Moderate-income	2	0
Total	4	3

Table 13 - Number of Households Served

Narrative Information

One (1) HOME assisted project was completed and closed-out (for HOME, per 24 CFR §92.2) in Program Year 2021-22.

One HOME assisted project completed construction during the reporting period but was not completed per the definition at 24 CFR §92.2 or closed-out so its completion will be reported in the 2021-22 CAPER.

CDBG was used to fund a first time homebuyer down payment assistance program, providing funds to 1 low- to moderate- income household. In addition, a home repair program assisted 3 households. Deeply targeted units (≤50% AMI) provide opportunities for the most vulnerable households, including those paying more than 30% of their income for rent, those living in substandard housing and those who are homeless, disabled or who have been displaced, to obtain clean, safe and affordable housing. Please see CR-50 for information on other actions taken to foster and maintain affordable housing in the community.

Worst-case housing needs, defined by HUD as low-income renter households who pay more than half of their income for rent, live in seriously substandard housing (which includes persons who are unhoused), or have been voluntarily displaced are met through a variety of strategies. The County implements

scoring preferences for projects requesting HOME funds that serve vulnerable populations including those who are unhoused and households at or below 50% AMI (very low-income). HOME funds are also utilized to leverage additional financial resources to create more income-restricted housing than could be supported through local HOME-assistance alone. For example, over the past four funding cycles, housing providers have utilized reservations of HOME funds to leverage an average of 52 non-HOME-assisted units for every one (1) HOME-assisted unit. By leveraging the HOME investment in this way, we are able to make affordable rental housing available to more households in need. The County also uses a portion of CDBG admin to contract with the Housing Rights Center for fair housing services.

CR-25 - Homeless and Other Special Needs 91.220(d, e); 91.320(d, e); 91.520(c)

Evaluate the jurisdiction's progress in meeting its specific objectives for reducing and ending homelessness through:

Reaching out to homeless persons (especially unsheltered persons) and assessing their individual needs

The Ventura County Continuum of Care (VC CoC) provides oversight and coordination for homeless services in the county. The Coordinated Entry System (CES), provides referrals to resources through a "no-wrong door" approach. The VC CoC partners with healthcare providers and community partners to link-in to the CES for increased access to housing, shelter and other resources. The Homeless Management Information System hosts the CES and referral process. VC CoC has grown to 34 provider agencies and 194 licensed HMIS users. There were 2,416 new entries into the CES during FY21-22. A total of 6,740 persons were assisted by the network of services providers. Forty-eight (48) households were placed in Permanent Supportive Housing with a total of 2,412 persons assisted with permanent housing and 517 assisted with temporary placements.

The CoC adopted an updated regional plan to address homelessness in January 2019. Since the adoption "VC Plan to Prevent & End Homelessness" the CoC, in partnership with local jurisdictions, utilized State funds to build up the crisis response system including opening three permanent year-round shelters and increasing street outreach.

Street Outreach engages individuals in services and creates a path to housing. Outreach efforts are targeted to people through the Whole Person Care (WPC) program with the County Healthcare Agency and its OneStop program. The WPC program mobilizes care pods with showers, healthcare and social services to locations near homeless encampments. The WPC team is partnering with Ventura County Behavioral Health (VCBH) and a backpack medicine program to engage this population. During Program Year 2021-22, street outreach was expanded in response to the COVID-19 pandemic to ensure eligible clients were connected to non-congregate shelters and other resources, including vaccines.

Outreach efforts include partnerships with law enforcement, businesses, faith-based organizations, nonprofit homeless service providers, Veterans' services, youth services, and 2-1-1. Outreach has been expanded in the cities of Oxnard and Ventura. Additionally, the Mobile Veteran's Outreach program bolsters outreach to unsheltered veterans.

The CoC has a Youth Collaborative of 21 local youth service providers to assist with the collaboration and coordination of services among homeless youth and those youth who are at-risk of homelessness, ages 12 to 24. This includes participation from the Runaway and Homeless Youth (RHY) provider and Ventura County Office of Education to ensure youth are connected to resources countywide.

The CoC utilizes a Vulnerability Assessment Tool (VAT) as a screening tool to identify and prioritize

vulnerable persons for available housing. The CoC contracts with 2-1-1 to assist with screenings for determining the appropriate referral to services and housing. The CoC developed the VAT as a local prioritization tool that better meets the needs of the community to ensure equitable access for underserved populations.

Addressing the emergency shelter and transitional housing needs of homeless persons

Ventura County has increased capacity in its crisis response system to shelter people experiencing homelessness. In response to the COVID-19 pandemic, 320 non-congregate shelter beds were added through local motels for clients who were highly vulnerable to COVID-19. Year-round congregate shelters continue to operate in the cities of Ventura, Oxnard and Santa Paula. A minor youth shelter and Transitional Aged Youth sheltering efforts have continued with State funds through the Homeless Housing, Assistance and Prevention grant funding (HHAP). State ESG funding provides a critical source of funding for small scale emergency shelters for priority populations. To address funding challenges of supporting emergency shelters, the County Board of Supervisors has offered to match any city establishing a shelter with construction/renovation and ongoing operational costs for best practice shelter programs. Shelter resources in East County cities continue to be limited to only nighttime winter shelter options.

The CoC's Coordinated Entry System helps prioritize limited shelter resources for individuals and families that are the most vulnerable, including those who have been homeless for the longest time and those with the highest service needs. The CoC is focused on system performance outcomes including reducing the length of time persons are homeless and increasing exits to permanent housing placements.

The Rescue Mission is a privately funded shelter provider in Ventura County that operates outside of the coordinated entry system and HMIS.

Current shelters and transitional housing programs operating in the County include:

- Turning Point Safe Haven Shelter: 14 emergency shelter beds for individuals with severe mental illness. Turning Point also operates River Haven, providing temporary shelter to individuals and couples with up to 20 beds, and a Veteran's Transitional Housing Program for 15 veterans
- Salvation Army Emergency Shelter: provides emergency shelter to 12 homeless individuals, a safe sleep program and 5 Transitional Housing beds for veterans
- RAIN, TLC: Transitional Housing with 65 beds for families and individuals
- The Kingdom Center: Transitional Housing and an Emergency Shelter with 39 beds for women and children
- Rescue Mission programs: Emergency Shelter with 58 beds for men, Emergency Shelter for women and children with up to 35 beds, as well as Transitional Housing recovery programs
- The City Center: Transitional Housing for families with 67 beds
- Tender Life: Transitional Housing for 12 pregnant women and their babies
- Coalition for Family Harmony & Interface Children and Family Services: provide emergency

- shelter and transitional housing for persons fleeing domestic violence, sexual assault, and human trafficking
- Mercy House Oxnard Navigation Center provides 110 beds for single adults (reduced capacity to 80 beds during the COVID-19 pandemic)
- Mercy House ARCH Shelter in Ventura provides 55 beds for single adults (reduced capacity to 32 beds during the COVID-19 pandemic)
- Santa Paula Harvard Shelter in Santa Paula provides 25 beds for single adults and some families
- Seasonal winter shelter is provided in Ojai, Simi Valley and Thousand Oaks with 98 beds total
- Interface Children and Family Services provide 5 beds for minor homeless and runaway youth
- California State Channel Islands University provides emergency housing for homeless students
- National Health Foundation provides 32 recuperative care beds for unsheltered homeless clients who are discharged from the local hospitals.
- County of Ventura provided 320 non-congregate shelter beds through motel vouchers during the COVID-19 pandemic for those who were unsheltered and highly vulnerable to COVID-19.

Helping low-income individuals and families avoid becoming homeless, especially extremely low-income individuals and families and those who are: likely to become homeless after being discharged from publicly funded institutions and systems of care (such as health care facilities, mental health facilities, foster care and other youth facilities, and corrections programs and institutions); and, receiving assistance from public or private agencies that address housing, health, social services, employment, education, or youth needs

The Ventura County CoC is partnering with publicly funded institutions such as hospitals, mental health facilities, foster care systems, and correctional facilities to prevent discharges into homelessness. The National Health Foundation operates a 32-bed recuperative care program over two locations with partnership and funding from all hospitals within the county to provide a place to discharge patients who are homeless and need additional care to prevent readmission to hospitals and link them to shelter and housing options. Hospitals and behavioral health facilities use motel vouchers for short-term emergency placement while linking persons to permanent housing options.

The Ventura County CoC is prioritizing permanent supportive housing for highly vulnerable chronically homeless individuals which include high utilizers of emergency services and those cycling through the public institutions as a result of their lack of housing. The CoC has fostered partnerships with these various systems of care to have the systems serve as points of entry into the homeless services system. The system has challenges with lack of housing resources and needs for more data sharing across systems. All partners are working together to improve the system process and prevent discharges to homelessness.

Helping homeless persons (especially chronically homeless individuals and families, families with children, veterans and their families, and unaccompanied youth) make the transition to permanent housing and independent living, including shortening the period of time that

individuals and families experience homelessness, facilitating access for homeless individuals and families to affordable housing units, and preventing individuals and families who were recently homeless from becoming homeless again

The Ventura County CoC is focusing efforts on homeless subpopulations including individuals and families, veterans, chronically homeless persons, and unaccompanied youth. During the last fiscal year, the VC CoC reported 67% of persons served through the regional system were permanently housed with only a 3% rate of return to homelessness.

Chronically homeless persons and families with the longest time homeless and most significant service needs are prioritized for permanent supportive housing resources and moved into housing using a housing first approach with supportive services.

Individuals and families are primarily assisted with Homeless Prevention and Rapid Re-Housing dollars from CoC, ESG, CalWORKS, local government funding, and private dollars. Veterans are prioritized for VASH and Supportive Services for Veteran Families (SSVF) funding. The CoC has one funded permanent supportive housing project dedicated to Transition Age Youth. Youth providers have been engaged in coordinating and increasing resources for youth.

The CoC is evaluating system performance data including 1) length of time homeless; 2) exits to permanent housing; 3) returns to homelessness and implementing strategies to improve in these areas. The CoC Board has adopted a Strategic Plan to increase housing inventory and services and implement a full countywide coordinated entry system to improve system outcomes.

The Ventura County CoC has funded the United Way of Ventura County's Landlord Engagement Program to recruit landlord partners to accept housing vouchers and increase utilization of voucher programs while increasing housing placement options for persons experiencing homelessness. In program year 2021-22, 110 households were placed in permanent housing. In addition, ESG-CV funding has been allocated to offer landlord incentives to increase housing placement options in program year 2021-22.

The efforts to build capacity in creating new emergency shelter beds and more housing opportunities is closely tied to the system performance goal of reducing the length of time a person is homeless in Ventura County.

CR-30 - Public Housing 91.220(h); 91.320(j)

Actions taken to address the needs of public housing

Area Housing Authority of the County of Ventura (AHA)

The AHA owns and operates 355 units of public housing in seven complexes which serve Camarillo, Fillmore, Moorpark, Ojai, Simi Valley, Thousand Oaks and the unincorporated areas of Ventura County. Three of the complexes (165 units) are located within the Urban County - the Roth Apartments (a family development in Meiners Oaks), Whispering Oaks (a seniors/disabled project in the City of Ojai), and Tafoya Terrace (senior project in Moorpark). The AHA received and administered Section 8 Tenant Based Assistance (HCV Program) during the reporting period.

In addition to owning and operating seven public housing sites, the AHA serves low-income residents through other programs and housing. In the entitlement area, the AHA also operates Colina Vista, a low-income tax credit project in Piru with 35 rental units (two are handicapped accessible), a 15-unit apartment complex known as Summerwind Apartments located in the unincorporated area outside Fillmore, and a 24-unit low-income tax credit project in the City of Moorpark. Additionally, the AHA, in partnership with Many Mansions, has completed construction on 77 units of affordable, family housing in Fillmore (Mountain View Apartments). These are not public housing and receive no operational HUD subsidy.

The AHA actively coordinates with other local organizations to develop new housing, preserve existing housing, and expand the supply of assisted housing for families in low-income ranges. The overriding goal for the AHA is to promote affordable housing that the communities will not only accept but also respect. AHA continues its efforts to enhance affordable housing through collaborative efforts with other local agencies.

Port Hueneme Housing Authority (PHHA)

The PHHA administers 90 public housing units, consisting of 30 family units that range from 1, 2 and 3 bedrooms. The remaining 60 units consist of 40 studio apartments and 20 one-bedroom units occupied by persons who are 62 years or older or disabled.

The PHHA partnered with the Port Hueneme Police Department and non-profit organizations to bring informational classes to residents living in public housing. Nutrition, Smoking Cessation, Elder Abuse, Fraud Alert and Security educational classes were offered. The PHHA will supported ongoing programs such as Meals on Wheels and the senior nutrition program.

Santa Paula Housing Authority (SPHA)

Although the SPHA does not own or operate any public housing units, it does own and operate seven affordable housing complexes with a total of 77 units for seniors and families. The SPHA also act as

Administrative Managing Partner of the Harvard Place Apartments, a 40-unit affordable rental development for seniors & persons with special needs. Actions were initiated to exercise a First Right of Refusal on the Harvard Place Apartments, which when completed will bring the total number of affordable units owned by the Santa Paula Housing Authority to 117. We are currently in the process of getting permission from HCD to change the entity to make SPHA the sole owner of Harvard Place. The other partners are no longer involved in the entity. However, SPHA cannot become the sole owner until approved by HCD. They have given us verbal approval, but we are waiting for written approval from HCD. Once done, a new Deed of Trust will be filed for the property.

The SPHA administered subsidized rental housing programs for Housing Choice Voucher Tenant Based Vouchers (Section 8), Project Based Housing Choice (Section 8)Vouchers, and affordable housing owned by the Authority. Under the Section 8 Voucher Program, the Authority provides affordable housing for 624 families, with an additional 1,116 applicants on the waiting list.

Actions taken to encourage public housing residents to become more involved in management and participate in homeownership

The AHA provides four opportunities for Public Housing residents to participate in management: 1) Site-based Resident Councils, 2) Advertising activities of the resident councils, 3) Participating in the Resident Advisory Board; and 4) becoming a Resident Commissioner on the AHA's Board of Commissioners. Due the Covid-19 declared health emergency, in-person activities were not allowed but are anticipated to start up when deemed safe to gather. The AHA encourages clients who have been assisted under the Section 8 Program for at least one year in becoming homebuyers through HUD's Section 8 Homeownership Program. Participants must be first-time homebuyers, with no one in the household having owned a home within the past three years. The program requires that a participant have a minimum down payment of 3% of the home's purchase price and good credit.

The Port Hueneme Housing Authority has established its resident council. A five-member board is now available to address the concerns of the Mar Vista Residents. The PHHA encouraged Public Housing residents to become Resident Commissioners and encouraged their participation with other organizations. The PHHA continued to inform Public Housing Residents of options available for First Time Homebuyers.

The Santa Paula Housing Authority encouraged resident interaction with social services and staff through quarterly events, and provided portability opportunities for program participants in other jurisdictions. As Successor Housing Agency to the City of Santa Paula Redevelopment Agency, the SPHA continued to administer the First Time Home Buyer and Housing Preservation Programs. In addition, SPHA will be applying for HUD Funding to implement the Family Self- Sufficiency Program to provide additional financial literacy to help Housing Choice Voucher Families prepare for homeownership.

Actions taken to provide assistance to troubled PHAs

There were no troubled PHAs identified in the County.

CR-35 - Other Actions 91.220(j)-(k); 91.320(i)-(j)

Actions taken to remove or ameliorate the negative effects of public policies that serve as barriers to affordable housing such as land use controls, tax policies affecting land, zoning ordinances, building codes, fees and charges, growth limitations, and policies affecting the return on residential investment. 91.220 (j); 91.320 (i)

County of Ventura

The County of Ventura took several actions to help ameliorate barriers to affordable housing and accommodate State Laws:

- Staff created a streamlined ministerial multifamily housing permit application, along with public
 education materials, and website inclusion. Staff prepared guidance on the determination of
 objective standards in the County's General Plan, Area Plans and Zoning Ordinances. No
 ordinance amendments were developed for this project.
- Staff created a checklist and application, and public information materials for development of additional units and lot splits, allowed with a ministerial permit in certain single family residential zones in the unincorporated county.
- The Board of Supervisors approved the 2021-2029 Housing Element, which accommodates the
 projected regional housing needs. Out of the 26 Programs included in the County's Housing
 Element, 10 Programs assist the County with providing more affordable housing options to
 residents.
- The following programs were initiated or completed by Planning Division staff during the program year:
 - -Waived the fee for a pre-application Development Review Committee meeting for proposed 100% affordable housing projects.
 - -Published clear permit approval procedures on the website in English and Spanish identifying ministerial permitting pathways for new state law provisions which exempt certain housing development from discretionary review.
 - -Developed homeowner website education tools and public information to make the zoning and permitting process for Accessory Dwelling Units (ADUs) more user-friendly.

The County's Non-Coastal Zoning Ordinance allows certain farmworker units to be approved "over the counter" by zoning clearance.

City of Moorpark

The City of Moorpark is preparing to allow use of similar standardized plans for ADUs in 2022. Currently, Moorpark negotiates for affordable housing through development agreements in market rate developments at an average rate of 15% or to provide fees to offset the construction of affordable units. The City is also preparing a comprehensive fee study to address fees and costs associated with development.

The City of Moorpark continues to advance the construction of ADUs. Permit activity has increased for ADUs over the course pf the past several years. The following applications and building permits have been submitted this past reporting year:

• 2021, 15 applications submitted, 15 permitted

This will be aided by Moorpark initiatives to support ADU development including improved counter resources, pre-approved architectural plan templates that will be made available to the public, and other policies that will be recommended with the update to the City's Housing Element.

City of Port Hueneme

The City of Port Hueneme adopted a comprehensive update of its General Plan that includes revised Land Use and Housing Elements, which include new policies to promote streamlining and to promote the construction of a variety of housing units. Once the Housing Element is certified by HCD, the City will immediately commence work on updates to the Zoning Ordinance to provide revised regulations. This will include provisions for encouraging missing middle housing opportunities, a revised ADU ordinance, reviewing parking standards for certain types of residential uses, etc.

City of Ojai

The City of Ojai's new ADU standards remove the minimum lot size and create greater leniency for parking requirements. The City of Ojai is in the process of exploring the possibility of providing standard plans for ADU applications.

Actions taken to address obstacles to meeting underserved needs. 91.220(k); 91.320(j)

During the reporting period, the following actions were taken to address obstacles to meeting underserved needs:

- County CDBG funds were used to continue to fund the County's fair housing services program.
- Moorpark is updating its General Plan, which may implement zoning and development standards that will contribute to the creation of more housing.
- As a part of Moorpark's recent Housing Element Update, the City plans to include an
 inclusionary housing program, affordable housing trust fund, funding for affordable housing
 projects, retooling the home ownership program, updating specific plans, creating objective
 design standards, and improved developer outreach..
- The Cities of Santa Paula, Fillmore and Ojai are working on updating their housing elements.
- In October, 2021 the City of Ojai adopted a two year Pilot Program for moveable tiny houses as ADU's.
- Ojai's existing Second Dwelling Compliance Program legalize dwellings that were constructed without permits has been extended into 2023. Approximately 88 units have been completed under this program.
- The City of Ojai allows "Home-Splitting", or the division of a single-family home into two

- separate units. Physical expansion to accommodate kitchen and bathroom facilities is allowed.
- The City of Port Hueneme updated its General Plan, which includes a new Social Equity Element, and policies within this new element, to address obstacles to meeting underserved needs.
- The City of Port Hueneme entitled the Surfside Motel and Apartments project, a request to rehabilitate a portion of an existing motel into 41 apartment units, eight of which will be reserved for low-income households and one of which will be reserved for extremely lowincome households.
- The City of Port Hueneme issued building permits for the 5-unit Habitat for Humanity project. All five units are reserved for low-income households. The units were issued occupancy permits in July 2022 and are now occupied.

Ventura County Behavioral Health Department (VCBH)

VCBH has increased the availability of housing and residential options by utilizing funds provided through the Mental Health Services Act (MHSA) in partnership with non-profit agencies that developed affordable housing units. Supportive services are provided by VCBH and MHSA funded projects. VCBH continues to increase affordable housing stock for low-income and homeless clients and clients at risk through its community based partnerships.

Through its HUD Continuum of Care projects for the chronically homeless and community partnerships, VCBH is committed to the Housing First approach by establishing a low barrier model toward homelessness. Partnerships with Property Managers who have made their properties accessible to VCBH's clients. Clients in these properties have had a great success in maintaining housing with an average stay of 5 years.

VCBH played an active role in serving people at the County's year-round emergency shelters by providing housing navigation services in addition to mental health treatment. Field based services have been directly impacted by the worldwide pandemic.

VCBH worked closely with a non-profit and a private company to acquire and rehabilitate two Adult Residential Facilities (ARF) that were set to close due to a sale of the properties and businesses. VCBH agreed to lease back the properties and contracted with the non-profit to operate the ARFs thereby preventing 62 extremely vulnerable clients from returning to homelessness.

Actions taken to reduce lead-based paint hazards. 91.220(k); 91.320(j)

Childhood Lead Poisoning Prevention Program (CLPPP) provides services to the community for the purpose of increasing awareness regarding the hazards of lead exposure, reducing lead exposure, and increasing the number of children assessed and appropriately blood tested for lead poisoning through education of the public, identification, and case management of children with elevated blood lead levels (BLL), and the prevention of environmental exposures to lead. CLPPP collaborates with Healthy Homes Ventura County (HHVC), the program that provides grant funded lead-based paint assessment and

repairs to eligible homes in the county's high-risk areas.

Children in publicly supported programs such as Medi-Cal, Women, Infants and Children (WIC) and CHDP are required to be tested for lead at both 12 months and 24 months and to perform catch up testing for children aged 24 months to six (6) years old who were not tested at 12 and 24 months. CLPPP program in collaboration with Child Health and Disability Prevention (CHDP) program works with pediatric providers ensuring risk assessment is done which includes a question related to houses built in 1978, lead testing referral, and anticipatory guidance. Both programs outreached 114 medical clinic providers and staff and distributed 2280 lead prevention related educational materials.

CLPPP provides case management and follow-up of children with elevated BLLs and that meets the criteria set by California Lead Poisoning Prevention Branch (CLPPB). CLPPP continued to follow children with BLLs as low as 4.5~mcg/dL and provided enhanced state case management to those children with persistently elevated venous confirmed BLLs of 9.5~to~14.4~mcg/dL and a single venous BLLs at 14.5~mcg/dL and higher. PHN case management home visits and needed environmental visit has resumed in person approach following COVID -19 infection prevention protocol. With the guidance from CLPPB, the program is preparing and planning the follow-up on BLLs set by the CDC updated the blood lead reference value (BLRV) to $3.5~\text{\mug/dL}$, which according to CDC will provide an opportunity for additional progress in addressing longstanding disparities in lead exposure and BLLs in children.

The CLPPP continues to work on proactive lead prevention activities. The program planned to resume active collaborations with local building departments, housing departments, code enforcement groups, environmental agencies, and other groups to see that lead hazards are properly identified and eliminated after being not active related to COVID-19.

Another CLPPP and HHVC programs' activities is to provide education on lead prevention which includes paint related sources and prevention information during interagency meetings, community - based organizations (CBO) collaborative meetings and community outreaches via health fairs. This reporting year, the programs participated in 19 collaborative CBO meetings and reaching over 5,620 individuals in Ventura County through various outreach efforts via health fairs, presentations, mailers and delivering educational materials in the community. We launched a social media campaign, which reached 15,216 people.

The Healthy Homes Ventura County continue to provide lead paint inspection and abatement services to eligible and qualified homes and recipients. Within the reporting fiscal year, 93 lead paint inspections were conducted, and 33 homes were made lead safe by the program. The program also secured an additional abatement funding as a sub recipient of the California Lead Poisoning Prevention Branch The grant is expected to fund additional lead inspections and abatement work.

Actions taken to reduce the number of poverty-level families. 91.220(k); 91.320(j)

The Workforce Development Board of Ventura County offers a free resource for employers and job

seekers. WDB provided guidance for individuals with job readiness, job placement or job transitions, and for employers seeking support for business services, recruitment, retention, or layoffs. In addition to providing services through two American Job Centers in the County, WDB contracted to provide job training and support services to youth ages 14-24 as well as linking previously incarcerated individuals to on-the-job training subsidies and supportive services. The WDB also has programs for people with disabilities, people experiencing homelessness, and those interested in pre-apprenticeship training in construction trades.

The Economic Development Collaborative-Ventura County promotes a vibrant regional economy through public and private sector collaboration to support business growth, expansion and attraction. EDC-VC provides small business support, job training and enhances economic development opportunities. Due to the multi-layered economic, environmental and civil disruption, EDC adopted the following approaches to engage and deliver service to the business community in Ventura County:

To assist the Small Business Development Center (SBDC) California statewide network, EDC SBDC created a data dashboard to assist with performance tracking and outcome reporting, the first in the nation.

In partnership with the County of Ventura and the Workforce Development Board, EDC built a comprehensive business resource, retention and attraction website (https://businessforwardvc.com/) to expand the county's efforts to deliver economic development support and prioritize investments. In partnership with the County of Ventura and others EDC helped distribute more than 10,000 business grants.

EDC created industry specific reporting templates that facilitated rapid reopening and helped ensure employer compliance and worker safety.

EDC distributed more than one million units of PPEs to businesses in Ventura and Santa Barbara Counties, serving approximately 1,500 businesses and 17,000 employees.

Supported businesses to create and retain 446 jobs.

Facilitated business access to capital totaling more than \$105 million.

Secured contributions in new loan capital for a total of \$2.45 million.

Made direct loans to businesses of \$1,005,000, contributing to the creation and retention of 140 jobs. Conducted a survey of 22,000 firms that revealedn fisrt that firms that innovated new products and services were best able to survive and thrive through the pandemic and second that small, women and minority owned firms in the hard-hit sectors of retail, hospitality and personal services, were among the least likely to secure federal aid. As a response to this data, EDC-VC established strategies to respond to these impacts.

CDBG funds supported the Micro Business Development Program through Women's Economic Ventures and offered online business planning courses. A total of 15 low- to moderate-income residents received full or partial scholarships, assisting 7 small businesses and supporting 10 local jobs.

Actions taken to develop institutional structure. 91.220(k); 91.320(j)

The County of Ventura serves as the Collaborative Applicant for the countywide Continuum of Care (CoC), bringing together diverse entities and organizations with a vision of ending homelessness. In addition to being awarded \$2,394,014 in CoC, \$5,550,475 in Homeless, Housing Assistance and Prevention (HHAP) and \$1,108,491 in California Emergency and Supportive Housing (CESH) funding, CoC operations are improving public information about the need for affordable housing.

The CoC website hosts agendas and minutes for CoC Board, subcommittee and Alliance meetings to help engage interested parties about in the discussion. In addition to the CoC, local organizations – including economic development entities, tourism entities, and the Ventura Council Organization of Governments are exploring non-traditional options to increase the supply of housing for persons of no-, extremely low-, and low-income, recognizing its importance to the quality of life in our County. The CoC funded the United Way's Landlord Engagement Program to assist with increasing landlord partnerships in efforts to end homelessness in Ventura County assisting 40 households so far with permanent housing by recruiting landlords to accept housing vouchers and rental subsidies.

All cities within Ventura County, as well as the County, have donated to the Ventura County Housing Trust Fund (VCHTF). As a local 501(c)(3) organization they continue to not fund and advocate for more affordable housing attending local hearings when affordable housing projects are up for discretionary approval. Their annual fundraiser raises important issues and funding for the organization's programs.

The Annual Action Plan identified an unmet need in the availability of year-around sheltering and housing options. In March 2018 the Board of Supervisors' offer to match infrastructure and operational funding for cities that developed year around shelters, coupled with HEAP funding from the State of CA and local taxes, launched the cities of Oxnard and Ventura into action. Both cities have dedicated funding to pursue permanent year-round navigation centers. The three jurisdictions jointly released an RFP and selected Mercy House as the operator for both year-round shelters. Two surplus County buildings in the Cities of Ventura and Oxnard are being considered for affordable housing, interim shelter and/or recuperative care. The City of Oxnard broke ground in summer 2022 for a local navigation center and the County has committed funding for operational support. Oxnard continues to use a city owned building near the airport as their interim 24-hour shelter. Financial sharing agreements have been approved with the City of Ventura with one anticipated with the City of Oxnard post County negotiation.

Progress continues to be made by members of the City Managers' committee on an MOU for developing localized shelters and housing solutions and to support Pathways to Home, coordinated entry system. The MOU has been approved by the County and cities of Oxnard, Ventura, Thousand Oaks, Simi Valley, Moorpark, Santa Paula, Port Hueneme and Fillmore. This collaboration means new institutional structure to address a significant unmet need.

Actions taken to enhance coordination between public and private housing and social service agencies. 91.220(k); 91.320(j)

The County of Ventura and all ten cities collaborated on its first countywide Regional Consolidated Plan (RCP) for the 2020-24 cycle. Coupled with the County's administration of the Countywide Continuum of Care (CoC), new and improved coordination between public and private housing and social service agencies have developed. Housing developers and property managers are committing, through the CoC grant program, to prioritize units for permanent supportive housing by coordinating services with social service agencies.

The County applied for, and was awarded, \$2.2 million from the Federal Department of Justice (DOJ) under the Second Chance Act Pay for Success Initiative, a collaborative program between the DOJ and the Department of Housing and Urban Development to promote housing stability, reduce justice involvement and inappropriate utilization of high-cost health care services through permanent supportive housing. After a delay in project launch due to the COVID-19 pandemic, the program, entited "Venture Home" is getting back on track. A consultant has been hired to assist staff in preparing project deliverables for DOJ approval prior to program launch, anticipated in early 2023. The grant term expires in September 2024 although we intend to apply for a one-year extension as authorized by the program.

In November 2017, the County approved its first Economic Vitality Strategic Plan (EVSP). This document identified 30 actionable steps the County has taken to support shared prosperity, equitable access to economic opportunities, and a high quality of life for all residents. In June 2019, the County published the Economic Vitality Strategic Plan Progress Update, adding recovery and resilience efforts as essential activities in the EVSP implementation in response to recent natural disasters affecting our community.

A key action item from that effort calls for the establishment of a Housing Solutions Coalition to raise awareness of housing affordability and availability issues. Entities coordinating that effort include the Economic Development Corporation, the Ventura County Civic Alliance, local Housing Authorities, and the Center for Economic Research at California Lutheran University. This group will also address, though collaboration with the CoC, the social and business impacts resulting from homelessness. Progress on these and other initiatives are outlined on pages 9-11 in the EVSP Update.

In 2020, consistent with our EVSP plan to address housing affordability and homelessness, and in response to the immediate threats to housing stability posed by the coronavirus pandemic, the County of Ventura took several additional steps directly related to housing. On March 31 of 2020, the County of Ventura issued an eviction moratorium for both residential and commercial properties. In partnership, most local cities did as well. The County of Ventura then created a rental assistance program that distributed \$11.4 million dollars and paid three months rent for over 5,400 renters experiencing impacts from COVID-19. Later in 2020, a Farmworker Rental Assistance Program was established that provided an additional \$4 million in rental assistance to farm workers in our community. Combined with the County's participation in Project Room Key and Project Homekey, this year has included unprecedented levels of support for housing in our community.

The Ventura County CoC Public Information and Outreach committee assists with the collaboration and communication between public and private housing and social service agencies. Outreach materials

have been developed to educate the public about the coordinated entry system, as well as the need for permanent supportive housing units and rapid re-housing leasing.

Identify actions taken to overcome the effects of any impediments identified in the jurisdictions analysis of impediments to fair housing choice. 91.520(a)

The County contracts with the Southern California Housing Rights Center (HRC) to assist in the administration of the County's Fair Housing Program. During Program Year (PY) 2021-22, HRC assisted 614 Ventura County residents with housing concerns, including landlord-tenant relations and housing discrimination. One hundred eighteen individuals (19.2%) presented the agency with questions regarding, and allegations of, housing discrimination. HRC's staff resolved 83 of these matters through appropriate counseling, referred six matters to outside agencies for further review, and was reviewing an additional 18 matters at the close of the program year. HRC opened discrimination investigations into the remaining 11 allegations.

Of the 11 cases opened, three (27.3%) involved allegations of discrimination based on mental disability, two (18.2%) alleged discrimination based on physical disability, two on race, and two on source of income, with the remaining two cases alleging discrimination based on familial status and gender, respectively. By the conclusion of the program year, HRC had successfully conciliated five of these cases, referred one to HRC's Litigation Department, referred one to the California Department of Fair Employment and Housing, and closed two cases for lack of a meaningful enforcement option or upon the complainant's withdrawal. An additional two matters were pending further investigation at the end of the Program Year.

The balance of 496 client contacts during the program year addressed a wide variety of general housing concerns, with the emphasis on notices and evictions (27.4%), rent increases (18.3%), repairs and substandard conditions (15.3%), and issues raised by individuals seeking housing (8.5%). HRC resolved 267 (53.8%) of these landlord/tenant inquiries and made appropriate referrals for the remainder.

Of the 614 Ventura County residents served during the program year, all were of moderate to extremely low income, with 98.5% not exceeding low income. Nineteen (3.1%) were female heads of households, 73 (11.9%) were seniors, and 93 (15.1%) were individuals with disabilities. A total of 150 individuals served by HRC (24.4%) reported their ethnicity as Hispanic/Latino.

During PY 2021-22, HRC conducted extensive outreach activities of interest to and impacting residents throughout HRC's Los Angeles and Ventura County service areas, aimed primarily at the prevention of incidences of housing discrimination. Selected activities and events of highest relevance are reported quarterly to the County, with additional details available from HRC upon request.

CR-40 - Monitoring 91.220 and 91.230

Describe the standards and procedures used to monitor activities carried out in furtherance of the plan and used to ensure long-term compliance with requirements of the programs involved, including minority business outreach and the comprehensive planning requirements

Planned monitoring of CDBG-funded projects varies depending upon a risk analysis of the subrecipient and type of project or program (i.e. construction, economic development, public service, etc.). While monitoring is almost always intended to ensure program compliance, it may also entail measures to improve performance. Monitoring may be fiscal or performance monitoring, Fair Labor Standards Act compliance (Davis-Bacon) and/or environmental review compliance.

Financial Monitoring: The County reviewed monthly Expense Summary (ES) documents received from the participating jurisdictions and subrecipients. Expenditures were reviewed to ensure compliance with cost eligibility and allocation regulations. Single audits are provided by subrecipients and reviewed as necessary. All projects are routinely monitored for expenditures to ensure no more than 1.5 times the annual CDBG grant is in the line of credit on April 30 of each year.

Performance Monitoring: In addition, County staff reviewed Quarterly Status Reports (QSRs) for the CDBG program each quarter to ensure performance is adequate and timely compared to the goals stated in the Annual Plan and five-year goals stated in the Regional Consolidated Plan. These reports were completed by all subrecipients and include information on milestones, status and accomplishments. Progress delays were addressed and resolved. Additional technical assistance was provided to subrecipients as needed to ensure proper beneficiary collection and reporting.

HOME Monitoring: All HOME-funded projects are monitored at the following times for compliance with HOME program requirements: 1) during construction; 2) upon completion of construction; and 3) annually during the affordability period, with on-site monitoring occurring for each project every three years. See CR-50 for more detailed information on HOME-assisted projects monitored during the reporting period.

ESG Monitoring: The Ventura County CoC has adopted written standards for CoC and ESG funding. CoC and ESG staff monitored programs through desk monitoring, on-site monitoring and by providing technical assistance to funded providers. ESG projects are monitored on a quarterly basis and at a minimum annually. All funded projects provided quarterly status reports which include performance data and narrative on successes and challenges within the program.

CDBG-CV: Staff monitored programs through desk monitoring, on-site monitoring and by providing

technical assistance to funded providers. Projects are monitored on a quarterly basis and at a minimum annually. All funded projects provided quarterly status reports which include performance data and narrative on successes and challenges within the program.

Citizen Participation Plan 91.105(d); 91.115(d)

Describe the efforts to provide citizens with reasonable notice and an opportunity to comment on performance reports.

Pursuant to 24 CFR 91.105(d), citizens were provided with reasonable notice and an opportunity to comment on the Consolidated Annual Performance and Evaluation Report (CAPER). The public comment period was opened from September 1, 2022 through September 18, 2022. The public notices included in Attachment 5 were published in the Ventura County Star on September 1, 2022 and in a local Spanish publication, *VIDA*, on September 1, 2022. The draft Consolidated Annual Performance and Evaluation Report (CAPER) was also made available on the County webpage: https://www.ventura.org/county-executive-office/community-development/hud-plans-reports/. No public comments were received during the public comment period.

CR-45 - CDBG 91.520(c)

Specify the nature of, and reasons for, any changes in the jurisdiction's program objectives and indications of how the jurisdiction would change its programs as a result of its experiences.

The previous 2020-21 program year was exceptionally difficult for our Public Service subrecipients as they faced unprecedented difficulties in continuing operations during the continued COVID-19 pandemic. These high-touch, in-person service providers were frequently unable to engage their clientele. During the past program year, however, they have been very successful in adapting and recovering in this new and ever changing environment.

In contrast, all construction related grants have continued to struggle. They have faced a variety of challenges including staff turnover, materials shortages, and difficulty in procuring consultants and contractors. Some of this is likely due to the continuing aftermath of the devasting fires in recent years, but the pandemic has most certainly compounded existing problems while creating new ones.

Two significant construction grants were cancelled during the year – renovations for both the Spirit of Santa Paula homeless shelter, and the One Step A La Vez drop-in/teen center. Spirit of Santa Paula was able to secure a grant from the State of California, which had far less requirements and restrictions than CDBG funding. Teen service provider One Step A La Vez also found the CDBG construction requirements too difficult to navigate, despite repeated technical assistance from staff. Together, \$475,000 had to be deobligated.

Rising housing costs and inflation have also nearly halted our Down Payment Assistance program. Despite having funds available to assist 12 households, and with several families approved for assistance, only one buyer was able to find and close on a home at the very end of the program year. \$275,000 remains allocated for this activity as of year end, which severely impacts our ability to meet HUD's timeliness goals.

The County continues to evaluate the reasons behind reprogramming needs to better allocate funds in future cycles. As evidenced by prior year experiences, a major obstacle has been identifying affordable housing projects that are able to move forward in a timely fashion. Such developments address an extremely high priority need, and we are committed to identifying those projects and subrecipients that can most efficiently use these funds.

We also have many nonprofit service provider organizations that would like to use funds to renovate or expand their facilities. Unfortunately, the CDBG requirements (environmental reviews, procurement processes, labor standards, etc.) are too extensive and onerous, ultimately prohibiting these agencies from being able to use available CDBG funds. We are therefore currently shifting focus to support rehabilitation of aging affordable housing developments.

The County also continues to emphasize subrecipient capacity as related to CDBG regulations and

reporting requirements.

Nearly every CDBG activity has been impacted by the coronavirus pandemic:

- Housing construction and rehabilitation have experienced not only delays, but also cost increases due to supply chain issues for building materials. Public facilities construction projects have faced similar difficulties.
- Public services that provide generally "high touch" services, such as food banks, youth services, DV outreach, etc., have also had to adapt their programs to reach and engage their clientele.
- Homeless services providers and shelters are still heavily impacted by an increase in homelessness, coupled with a decrease in shelter space available due to the need for indoor physical distancing.

Does this Jurisdiction have any open Brownfields Economic Development Initiative (BEDI) grants?

No

[BEDI grantees] Describe accomplishments and program outcomes during the last year.

CR-50 - HOME 24 CFR 91.520(d)

Include the results of on-site inspections of affordable rental housing assisted under the program to determine compliance with housing codes and other applicable regulations

Please list those projects that should have been inspected on-site this program year based upon the schedule in 24 CFR §92.504(d). Indicate which of these were inspected and a summary of issues that were detected during the inspection. For those that were not inspected, please indicate the reason and how you will remedy the situation.

Completion Inspections: One HOME-assisted project was substantially completed, fully leased, and closed-out during Program Year 2021-22. A physical inspection of the property occurred on March 2, 2021, followed by a close-out review of the project files. There were no significant findings identified.

Ongoing Monitoring of HOME-Assisted Housing: All completed HOME-assisted projects were reviewed as part of the annual desk monitoring process. County staff completed monitoring of HOME-assisted properties by the end of the reporting period with no significant findings.

On-site inspections are required of all HOME-assisted properties every 3 years, with two (2) site inspections scheduled during the reporting period. Between March 2020 – September 2021, HUD waived on-site inspections due to the impacts of COVID-19. The County contracted out services to perform onsite inspections in early spring 2022. However, due to staffing challenges with the company, continued surges of COVID-19 impacting the region and staff contracting COVID-19, on-site inspections were delayed and were not performed within 21-22. It is anticipated on-site inspections will conclude in fall 2022.

Provide an assessment of the jurisdiction's affirmative marketing actions for HOME units. 24 CFR 91.520(e) and 24 CFR 92.351(a)

All HOME subrecipients are required to adopt affirmative marketing procedures for HOME-assisted housing project(s). Subrecipients are also required to report annually on their affirmative marketing activities.

During the reporting period, a variety of methods were used to reach out to potential beneficiaries of the HOME program including: posting of the Fair Housing Poster and Affirmative Fair Housing Marketing Plan in offices; display of the HUD approved Equal Housing Opportunity logo at the entrance to HOME-assisted properties and on all materials for public distribution related to the property(ies); coordination with civic and community contacts/organizations to promote the housing opportunity to low-income households and any populations identified as under-served; and advertising in electronic and print media.

Refer to IDIS reports to describe the amount and use of program income for projects,

including the number of projects and owner and tenant characteristics

During the reporting period (the federal fiscal year), in the amount of \$15,000.00 was received and \$70,649.80 in program income was expended, leaving a balance of \$0. Program income was allocated to a HOME-eligible activity (development of affordable rental housing) during the 2022-23 Annual Action Plan, People's Place.

Describe other actions taken to foster and maintain affordable housing. 24 CFR 91.220(k) (STATES ONLY: Including the coordination of LIHTC with the development of affordable housing). 24 CFR 91.320(j)

During the reporting period, one 50-unit senior affordable housing complex, Willett Ranch, was completed which included three (3) County HOME-assisted units. San Pedro Affordable Housing Development in the City of Port Hueneme concluded construction and four of the five homes were sold in summer 2022 and includes one HOME-assisted home. However, the project was not completed per the definition at 24 CFR §92.2 or closed-out during the program year so its completion will be reported in the 2022-23 CAPER. People's Place, an affordable housing development, that was funded during the 2021-22 Action Plan began construction in 2021-22. The project will have seven (7) units of HOME-assisted housing in a 68 unit affordable housing complex that will serve families and farmworkers. Another affordable housing development, Villages at Westview Phase II, funded during the 2018-19 Action Plan also began construction in 2021-22. This project will have five (5) units of HOME-assisted housing in a 50-unit senior affordable housing complex.

The project funded during the 2020-21 Action Plan, Fillmore Terrace, a 50-unit affordable housing complex with five (5) County HOME-assisted units for very low-income households remains in predevelopment.

The County of Ventura partners with local housing authorities and private developers to promote and develop affordable housing in the community. The HOME funds available for the development of affordable housing are often used by developers to leverage other financing, including Low Income Housing Tax Credits, private investments, state and local funds.

In May of 2015, the County Board of Supervisors approved a one-time appropriation of \$1 million for the development of farmworker housing. In February of 2016, three projects were approved for funding; however, one project returned its allocation so funding was reserved for a new project in May 2021. One project is completed and leased and another project began construction in spring 2022. The remaining project is in pre-development.

The newly formed Ventura County HOME Consortium went into effect in 2020, which increased the amount of HOME assistance available to support local affordable housing projects.

The CA Building Homes and Jobs Act established the Permanent Local Housing Allocation program,

provides an ongoing permanent source of funding to local governments to address the state's housing crisis. The County will administer this funding for the Ventura Urban County Entitlement Area jurisdictions and the City of Thousand Oaks. During the 2021-22 program year, 30 percent of the allocation supported the Housing Trust Fund Ventura County and the remainder was reserved for a proposed 50-unit new construction senior housing development in the unincorporated County. The County of Ventura also received CDBG-Disaster Recovery Multifamily Housing Program (CDBG-DR MHP) funds in response to the Thomas and Woolsey Fires in 2017 and 2018. During the 2021-22 program year, three affordable housing projects received 2017 CDBG-DR MHP funds and construction began on two of the projects in spring 2022 and the third in summer 2022. The County reserved funding for one project with the 2018 CDBG-DR allocation and it should begin construction in fall 2022.

Finally, during the 2021-22 program year, the County received State of California Homekey funds to acquire and construct tiny homes in unincorporated County outside the City of Ojai. The project will provide thirteen units of transitional housing for transitional age youth. In addition, the County served as lead applicant for Homekey funding in spring 2022 to rehabilitate three cottages to create 27 units of transitional housing for transitional age youth. The County partnered with the City of Thousand Oaks for a Homekey project that will bring 77 units of permanent supportive housing to individuals experiencing homelessness.

CR-58 - Section 3

Identify the number of individuals assisted and the types of assistance provided

Total Labor Hours		HOME	ESG	HOPWA	HTF
Total Number of Activities	0	0	0	0	0
Total Labor Hours	0	0	0		
Total Section 3 Worker Hours	0	0	0		
Total Targeted Section 3 Worker Hours	0	0	0		

Table 14 – Total Labor Hours

Qualitative Efforts - Number of Activities by Program	CDBG	HOME	ESG	HOPWA	HTF
Outreach efforts to generate job applicants who are Public Housing	0	0	0		
Targeted Workers	ŭ		Ĭ		
Outreach efforts to generate job applicants who are Other Funding Targeted Workers.	0	0	0		
Direct, on-the job training (including apprenticeships).	0	0	0		
Indirect training such as arranging for, contracting for, or paying tuition for, off-site training.	0	0	0		
Technical assistance to help Section 3 workers compete for jobs (e.g., resume assistance, coaching).	0	0	0		
Outreach efforts to identify and secure bids from Section 3 business concerns.	0	0	0		
Technical assistance to help Section 3 business concerns understand and bid on contracts.	0	0	0		
Division of contracts into smaller jobs to facilitate participation by Section 3 business concerns.	0	0	0		
Provided or connected residents with assistance in seeking employment including: drafting resumes, preparing for interviews, finding job opportunities, connecting residents to job placement services.	0	0	0		
Held one or more job fairs.	0	0	0		
Provided or connected residents with supportive services that can provide direct services or referrals.	0	0	0		
Provided or connected residents with supportive services that provide one or more of the following: work readiness health screenings, interview clothing, uniforms, test fees, transportation.	0	0	0		
Assisted residents with finding child care.	0	0	0		
Assisted residents to apply for, or attend community college or a four year educational institution.	0	0	0		
Assisted residents to apply for, or attend vocational/technical training.	0	0	0		
Assisted residents to obtain financial literacy training and/or coaching.	0	0	0		
Bonding assistance, guaranties, or other efforts to support viable bids from Section 3 business concerns.	0	0	0		
Provided or connected residents with training on computer use or online technologies.	0	0	0		
Promoting the use of a business registry designed to create opportunities for disadvantaged and small businesses.	0	0	0		
Outreach, engagement, or referrals with the state one-stop system, as designed in Section 121(e)(2) of the Workforce Innovation and Opportunity Act.	0	0	0		

Other.	0	0	0	

Table 15 - Qualitative Efforts - Number of Activities by Program

Narrative

The County enforced its Section 3 Policy on all construction related projects assisted with federal funding. Section 3 fosters local economic development, neighborhood economic improvement, and individual self-sufficiency and ensures that employment and other economic opportunities generated be directed to low- and very low-income persons, particularly those who are recipients of government assistance for housing, and to business concerns which provide economic opportunities to low- and very low-income persons.

For projects awarded or committed prior to July 1, 2021, the County's 2015 Section 3 Plan (24 CFR Part 135) applies; for those awarded or committed on or after this date, the County's 2021 Section Plan (24 CFR 75) will apply.

During the program year, three (3) projects subject to the 2015 Plan were awarded contracts under the CDBG program. Under the HOME program, one project was completed and one is wrapping up construction. The remaining HOME-assisted projects will be subject to the County's 2021 Section 3 Plan and will report data in the CAPER in the year each project was completed.

CR-60 - ESG 91.520(g) (ESG Recipients only)

ESG Supplement to the CAPER in e-snaps

For Paperwork Reduction Act

1. Recipient Information—All Recipients Complete

Basic Grant Information

Recipient Name VENTURA COUNTY

Organizational DUNS Number 066691122

UEI

EIN/TIN Number 956000944 **Indentify the Field Office** LOS ANGELES

Identify CoC(s) in which the recipient or

subrecipient(s) will provide ESG

assistance

San Buena Ventura/Ventura County CoC

ESG Contact Name

Prefix Ms
First Name Jennifer

Middle Name

Last Name Harkey

Suffix

Title Program Analyst

ESG Contact Address

Street Address 1 800 S. Victoria Ave. L#1940

Street Address 2

CityVenturaStateCAZIP Code93003-Phone Number8056584342

Extension

Fax Number

Email Address Jennifer. Harkey@ventura.org

ESG Secondary Contact

PrefixMsFirst NameChristyLast NameMadden

Suffix

Title Senior Deputy Executive Officer

Phone Number 8056542679

Extension

Email Address Christy.Madden@ventura.org

2. Reporting Period—All Recipients Complete

Program Year Start Date 07/01/2021 Program Year End Date 06/30/2022

3a. Subrecipient Form - Complete one form for each subrecipient

Subrecipient or Contractor Name

City State Zip Code DUNS Number

UEI

Is subrecipient a vistim services provider

Subrecipient Organization Type

ESG Subgrant or Contract Award Amount

CR-65 - Persons Assisted

4. Persons Served

4a. Complete for Homelessness Prevention Activities

Number of Persons in Households	Total
Adults	0
Children	0
Don't Know/Refused/Other	0
Missing Information	0
Total	0

Table 16 – Household Information for Homeless Prevention Activities

4b. Complete for Rapid Re-Housing Activities

Number of Persons in	Total
Households	
Adults	0
Children	0
Don't Know/Refused/Other	0
Missing Information	0
Total	0

Table 17 – Household Information for Rapid Re-Housing Activities

4c. Complete for Shelter

Number of Persons in	Total
Households	
Adults	0
Children	0
Don't Know/Refused/Other	0
Missing Information	0
Total	0

Table 18 – Shelter Information

4d. Street Outreach

Number of Persons in	Total
Households	
Adults	0
Children	0
Don't Know/Refused/Other	0
Missing Information	0
Total	0

Table 19 – Household Information for Street Outreach

4e. Totals for all Persons Served with ESG

Number of Persons in	Total
Households	
Adults	0
Children	0
Don't Know/Refused/Other	0
Missing Information	0
Total	0

Table 20 - Household Information for Persons Served with ESG

5. Gender—Complete for All Activities

	Total
Male	0
Female	0
Transgender	0
Don't Know/Refused/Other	0
Missing Information	0
Total	0

Table 21 – Gender Information

6. Age—Complete for All Activities

	Total
Under 18	0
18-24	0
25 and over	0
Don't Know/Refused/Other	0
Missing Information	0
Total	0

Table 22 – Age Information

7. Special Populations Served—Complete for All Activities

Number of Persons in Households

Subpopulation	Total	Total	Total	Total	
		Persons	Persons	Persons	
		Served –	Served –	Served in	
		Prevention	RRH	Emergency	
				Shelters	
Veterans	0	0	0	0	
Victims of Domestic					
Violence	0	0	0	0	
Elderly	0	0	0	0	
HIV/AIDS	0	0	0	0	
Chronically					
Homeless	0	0	0	0	
Persons with Disabilit	Persons with Disabilities:				
Severely Mentally					
III	0	0	0	0	
Chronic Substance					
Abuse	0	0	0	0	
Other Disability	0	0	0	0	
Total					
(Unduplicated if					
possible)	0	0	0	0	

Table 23 – Special Population Served

CR-70 – ESG 91.520(g) - Assistance Provided and Outcomes

10. Shelter Utilization

Number of New Units - Rehabbed	0
Number of New Units - Conversion	0
Total Number of bed-nights available	0
Total Number of bed-nights provided	0
Capacity Utilization	0.00%

Table 24 – Shelter Capacity

11. Project Outcomes Data measured under the performance standards developed in consultation with the CoC(s)

NA

CR-75 – Expenditures

11. Expenditures

11a. ESG Expenditures for Homelessness Prevention

	Dollar Amount	of Expenditures in	n Program Year
	2019	2020	2021
Expenditures for Rental Assistance	0	0	0
Expenditures for Housing Relocation and			
Stabilization Services - Financial Assistance	0	0	0
Expenditures for Housing Relocation &			
Stabilization Services - Services	0	0	0
Expenditures for Homeless Prevention under			
Emergency Shelter Grants Program	0	0	0
Subtotal Homelessness Prevention	0	0	0

Table 25 – ESG Expenditures for Homelessness Prevention

11b. ESG Expenditures for Rapid Re-Housing

	Dollar Amount of Expenditures in Program Year					
	2019	2020	2021			
Expenditures for Rental Assistance	49,426	0	0			
Expenditures for Housing Relocation and						
Stabilization Services - Financial Assistance	0	0	0			
Expenditures for Housing Relocation &						
Stabilization Services - Services	12,356	0	0			
Expenditures for Homeless Assistance under						
Emergency Shelter Grants Program	0	0	0			
Subtotal Rapid Re-Housing	61,782	0	0			

Table 26 - ESG Expenditures for Rapid Re-Housing

11c. ESG Expenditures for Emergency Shelter

	Dollar Amount	of Expenditures in	n Program Year					
	2019 2020 2021							
Essential Services	17,184	0	0					
Operations	57,529	0	0					
Renovation	0	0	0					

Major Rehab	0	0	0
Conversion	0	0	0
Subtotal	74,713	0	0

Table 27 – ESG Expenditures for Emergency Shelter

11d. Other Grant Expenditures

	Dollar Amount	Dollar Amount of Expenditures in Program Year						
	2019 2020 2021							
Street Outreach	0	0	0					
HMIS	0	0	0					
Administration	11,067	0	0					

Table 28 - Other Grant Expenditures

11e. Total ESG Grant Funds

Total ESG Funds Expended	2019	2020	2021
	147,562	0	0

Table 29 - Total ESG Funds Expended

11f. Match Source

	2019	2020	2021
Other Non-ESG HUD Funds	89,198	0	0
Other Federal Funds	40,000	0	0
State Government	22,000	0	0
Local Government	61,782	0	0

Private Funds	20,000	0	0
Other	0	0	0
Fees	0	0	0
Program Income	0	0	0
Total Match Amount	232,980	0	0

Table 30 - Other Funds Expended on Eligible ESG Activities

11g. Total

Total Amount of Funds Expended on ESG	2019	2020	2021
Activities			
	380,542	0	0

Table 31 - Total Amount of Funds Expended on ESG Activities

Attachment

Attachment 1: Highlights of 21-22 CAPER

County of Ventura FY 2021-22 Consolidated Annual Performance and Evaluation Report Attachment 1

Highlights from this year include the following accomplishments:

CDBG

Programs included activities in support of Affordable Housing, Homeless Services, Housing Rehabilitation, Code Enforcement, Small Business & Micro Enterprise Technical Assistance, Senior Services, Public Facilities, Planning and Administration, and Fair Housing Services. A summary of the status of each project is included below.

Projects funded and completed in the current program year:

- Big Brother Big Sisters "Keeping Kids Connected" Program: New for 2021-22, this
 program provides youth mentoring in Fillmore, Santa Paula, and the surrounding
 unincorporated areas. Youths are matched with a positive role model, and have access
 to drop in support as well as lunchtime and afterschool programs. This year, 481 of the
 goal of 500 youth were served.
- Habitat for Humanity Home Repair Program: This program reaches out to owner occupied low- to moderate-income households that have home rehabilitation needs and are otherwise not able to perform the work on their own or pay full cost for a general contractor and is essential in preserving the County's aging affordable housing supply. This year, a total of 3 of the goal of 15 households were assisted.
- Code Enforcement: The City of Port Hueneme received funds to administer their code enforcement program. A total of 363 violations were issued over the course of the year, with 358 of those being corrected.
- Moorpark Community Service Center (Moorpark Pantry Plus): This program provides
 essential safety net services and outreach programs for low-income individuals in the
 Moorpark area. The Center offers supplemental food, clothing, eviction prevention
 assistance, utility assistance, and information and referrals. 1,906 persons were served,
 which was 91% of the 2,100-person goal.
- Mixteco/Indigena Community Organizing Project (MICOP) Domestic Violence Education for the Mixteco/Indigenous Community: The program uses promotoras (women leaders) to conduct outreach and education about general domestic violence

- awareness to Mixteco and other indigenous communities that are difficult to reach with traditional community education and outreach methods. During the year, 145 of the 150 persons goal were served (97%).
- One Step A La Vez One Step Home: This drop-in center for teens serves homeless and transitional age youth with services that include daily hot meals, a food pantry, mentoring, tutoring & homework, help, college & career counseling, job skills training, referrals to services, wellness and life skills, access to showers and laundry, assigned case management to provide referrals and assistance to access services, transportation, and life skills classes. During the year, 209 of their 200-person goal were served (105%).
- El Patio Hotel: This facility offers single-room, furnished efficiency studios for individuals
 who are disabled, chronically homeless, and/or very low-income, providing a
 combination of supportive services along with permanent affordable housing creating
 an environment where formerly homeless individuals become stable in housing and
 continually increase their independence and self-sufficiency. A total of 33 persons were
 served during the year, which is 110% of the 30-person goal.
- Spirit of Santa Paula Homeless Services: This program provides operational support for Santa Paula's only year-round homeless shelter. A total of 131 persons were served, representing 57% of their lofty 230-person goal.
- Turning Point Foundation Our Place Safe Haven. This year-round emergency shelter in the City of Ventura provides housing navigation, case management, and other supportive services for homeless, mentally ill adults and TAY, as well as other homeless services such as street outreach and drop-in services. During the program year, they served a total of 51 persons, achieving nearly 425% of their 12-person goal.
- Fire Engine: The City of Fillmore received funding for lease payments of a new fire engine, enabling their department to provide improved critical emergency fire and medical services to their community of 16,510 residents.
- Planning, Administration, and Fair Housing Services: Administration allowance funds
 were used to provide administration and compliance guidance for CDBG activities,
 including technical support to subrecipients. Funds were also used for the County's fair
 housing services program, which is administered by a consultant.
- Ventura County Community Development Corporation Hope to Home. This program
 provides first-time homebuyer Down Payment Assistance (DPA) to low- to moderateincome Entitlement Areas residents. Due to rising interest rates and housing prices, only
 1 household received DPA during the current program year, falling considerably shy of
 the 12-household goal.

Continuing projects funded in the current program year:

Saticoy Sanitary District – Wastewater Treatment Plant Rehabilitation: Funds are being

used to provide improvements to the Jose Flores Wastewater Treatment Plant, serving the unincorporated areas of Saticoy. Originally funded in 2020-21, this project received an additional allocation in the current year to help cover rising construction costs as well as to begin funding for a second phase of work. After experiencing a materials-related delay, construction on the first phase should be completed by August or September 2022. A second phase is anticipated to be completed by June 2023.

Continuing projects funded in prior years:

- Many Mansions Mountain View Apartments: CDBG funds were used in 2019-20 for property acquisition in support of this new development, which will provide 76 units of affordable housing for extremely low- and very low-income households in the City of Fillmore. The development will include a community room, laundry room, office space and on-site resident manager. At the close of this program year the project had achieved a temporary Certificate of Occupancy (COO). A full COO is expected in September or October 2022.
- Community Economic Development Corporation Montgomery Oaks Apartments
 Rehabilitation: Funded in 2019-20, projects will include additional attic insulation,
 flooring replacement, tree removal, and smaller projects as specifically approved by the
 County. The Environmental Review was completed in 2020-21. The project will be put to
 bid in August 2022, with anticipated completion during 2022-23.
- Community Economic Development Corporation Santa Paulan Apartments
 Rehabilitation: Originally funded in 2019-20, projects will include installation of ADA
 accessible security doors and a security camera system, as well as sewer system repairs.
 The Environmental Review was completed in 2020-21, and a contractor was selected in
 late 2021-22 for the sewer and security camera system work. Once permits are
 obtained, construction will commence and is expected to be complete in late 2022. A
 second RFP will be performed for the ADA security doors and related upgrades, with
 that work expected to be complete during the 2022-23 program year.
- Fillmore Library Expansion: Although CDBG funds were allocated in 2020-21, construction did not begin until the current program year. Construction is nearing completion, with an anticipated grand reopening scheduled for November 2022.
- Micro Business Development Program: Women's Economic Ventures assists individuals in developing skills to start a business of their own via their online business and marketing planning courses. Funded in Program Year 2020-21 but unable to expend their full allocation due to pandemic-related challenges, this program was continued into 2021-22. During the year a total of 15 low- to moderate-income residents received full or partial scholarships, assisting 7 small businesses and supporting an additional 10 local jobs.

HOME

Completed Project(s)

- The goal of Improving the Supply of Affordable Housing was met during the reporting period through the completion of three (3) County HOME-assisted units funded in a previous Action Plan (2019-20). Based in the City of Ventura, Willet Ranch is a 50-unit affordable housing complex for seniors.
- The San Pedro affordable homeowner development project located in the City of Port
 Hueneme that was funded with 2019-20 funding is anticipated to have residents move
 in during summer 2022. It includes five constructed homes, one (1) of which is a HOME
 assisted project. The project was not completed per the definition at 24 CFR §92.2 or
 closed-out during the program year so its completion will be reported in the 2022-23
 CAPER.

Projects in Construction

- People's Place in the City of Santa Paula, an affordable housing development, that was funded during the 2021-22 Action Plan began construction in spring 2022. The project will have seven (7) units of HOME-assisted housing in a 68-unit affordable housing complex. The project has 21 units targeted to serve farmworker households.
- Villages at Westview Phase II located in the City of Ventura, that was funded during the 2018-19 Action Plan also began construction in spring 2022. This project will have five (5) units of HOME-assisted housing in a 50-unit senior affordable housing complex.

Projects in Pre-Development

• In FY 20-21, the County made a preliminary reservations of HOME funding to Fillmore Terrace, a 50-unit affordable housing complex with five (5) County HOME-assisted units for very low-income households. Due to the lengthy nature of affordable housing development, the project was not completed.

All HOME-assisted housing developments further the Regional Consolidated Plan and Annual Action Plan goals of improving the supply of affordable housing.

ESG

No ESG funds were awarded in 2021-22.

CDBG-CV

Program Year 2021-22 was the second year using these funds, all of which were allocated in 2019-20 to support non-congregate homeless shelter operations and administrative efforts.

- Mercy House Project Homekey Non-Congregate Shelter Operations: This service
 provider has not yet expended CDBG-CV funds, as other sources which expire earlier
 have been sufficient to meet their needs at this time.
- National Health Foundation (NHF) Project Homekey Non-Congregate Shelter
 Operations / Recuperative Care: This program began in February 2021, and has
 successfully provided temporary housing to 77 persons this program year, for a
 combined total of 129 over the course of its operations. The program was completed
 and funds expended in 2021-22.
- Program Administration: Administration allowance funds were used for both the administration of NHF's program as well as general administration of the CDBG-CV program, including technical support to subrecipients.

CDBG Financial Summary Report



PART I: SUMMARY OF CDBG RESOURCES	
01 UNEXPENDED CDBG FUNDS AT END OF PREVIOUS PROGRAM YEAR	2,318,069.75
02 ENTITLEMENT GRANT	1,503,663.00
03 SURPLUS URBAN RENEWAL	0.00
04 SECTION 108 GUARANTEED LOAN FUNDS	0.00
05 CURRENT YEAR PROGRAM INCOME	306,826.09
05a CURRENT YEAR SECTION 108 PROGRAM INCOME (FOR SI TYPE)	0.00
06 FUNDS RETURNED TO THE LINE-OF-CREDIT	0.00
06a FUNDS RETURNED TO THE LOCAL CDBG ACCOUNT	0.00
07 ADJUSTMENT TO COMPUTE TOTAL AVAILABLE	0.00
08 TOTAL AVAILABLE (SUM, LINES 01-07)	4,128,558.84
PART II: SUMMARY OF CDBG EXPENDITURES	
09 DISBURSEMENTS OTHER THAN SECTION 108 REPAYMENTS AND PLANNING/ADMINISTRATION	761,695.37
10 ADJUSTMENT TO COMPUTE TOTAL AMOUNT SUBJECT TO LOW/MOD BENEFIT	0.00
11 AMOUNT SUBJECT TO LOW/WOOD BENEFIT (LINE 09 + LINE 10)	761,695.37
12 DISBURSED IN IDIS FOR PLANNING/ADMINISTRATION	300,732.00
13 DISBURSED IN IDIS FOR SECTION 108 REPAYMENTS	0.00
14 ADJUSTMENT TO COMPUTE TOTAL EXPENDITURES	0.00
15 TOTAL EXPENDITURES (SUM, LINES 11-14)	1,062,427.37
16 UNEXPENDED BALANCE (LINE 08 - LINE 15)	3,066,131.47
PART III: LOWMOD BENEFIT THIS REPORTING PERIOD	
17 EXPENDED FOR LOW/MOD HOUSING IN SPECIAL AREAS	0.00
18 EXPENDED FOR LOW/MOD MULTI-UNIT HOUSING	0.00
19 DISBURSED FOR OTHER LOW/MOD ACTIVITIES	690,032.93
20 ADJUSTMENT TO COMPUTE TOTAL LOW/MOD CREDIT	71,662.44
21 TOTAL LOW/MOD CREDIT (SUM, LINES 17-20)	761,695.37
22 PERCENT LOWMOD CREDIT (LINE 21/LINE 11)	100.00%
LOW/MOD BENEFIT FOR MULTI-YEAR CERTIFICATIONS	
23 PROGRAM YEARS(PY) COVERED IN CERTIFICATION	PY: PY: PY:
24 CUMULATIVE NET EXPENDITURES SUBJECT TO LOW/MOD BENEFIT CALCULATION	0.00
25 CUMULATIVE EXPENDITURES BENEFITING LOW/MOO PERSONS	0.00
26 PERCENT BENEFIT TO LOW/MOD PERSONS (LINE 25/LINE 24)	0.00%
PART IV: PUBLIC SERVICE (PS) CAP CALCULATIONS 27 DISBURSED IN IDIS FOR PUBLIC SERVICES	220.863.87
28 PS UNLIQUIDATED OBLIGATIONS AT END OF CURRENT PROGRAM YEAR	220,003.07
29 PS UNLIQUIDATED OBLIGATIONS AT END OF PREVIOUS PROGRAM YEAR	0.00
29 PS UNLIQUIDATED DELIGATIONS TEND OF PROSPRIOS PROSPRIOS PER SON ADJUSTMENT TO COMPUTE TOTAL PS OBLIGATIONS	0.00
31 TOTAL PS OBLIGATIONS (LINE 27 + LINE 28 - LINE 30)	220,863.87
32 ENTITEMENT GRANT	1,503,663.00
33 PRIOR YEAR PROGRAM INCOME	41,371,54
34 ADJISTMENT TO COMPUTE TOTAL SUBJECT TO PS CAP	0.00
35 TOTAL SUBJECT TO PS CAP (SUM, LINES 32-34)	1.545.034.54
36 PERCENT FUNDS OBLIGATED FOR PS ACTIVITIES (LINE 31/LINE 35)	14.30%
PART V: PLANNING AND ADMINISTRATION (PA) CAP	24,0077
37. DISBURSED IN IDIS FOR PLANNING/ADMINISTRATION	300,732,00
38 PA UNLIQUIDATED OBLIGATIONS AT END OF CURRENT PROGRAM YEAR	0.00
39 PA UNLIQUIDATED OBLIGATIONS AT END OF PREVIOUS PROGRAM YEAR	0.00
40 ADJUSTMENT TO COMPUTE TOTAL PA OBLIGATIONS	0.00
41 TOTAL PA OBLIGATIONS (LINE 37 + LINE 38 - LINE 39 + LINE 40)	300,732.00
42 ENTITLEMENT GRANT	1,503,663.00
43 CURRENT YEAR PROGRAM INCOME	306,826.09
44 ADJUSTMENT TO COMPUTE TOTAL SUBJECT TO PA CAP	0.00
45 TOTAL SUBJECT TO PA CAP (SUM, LINES 42-44)	1,810,489.09
46 PERCENT FUNDS OBLIGATED FOR PA ACTIVITIES (LINE 41/LINE 45)	16.61%



LINE 17 DETAIL: ACTIVITIES TO CONSIDER IN DETERMINING THE AMOUNT TO ENTER ON LINE 17 Report returned no data.

LINE 18 DETAIL: ACTIVITIES TO CONSIDER IN DETERMINING THE AMOUNT TO ENTER ON LINE 18 Report returned no data.

LINE 19 DETAIL: ACTIVITIES INCLUDED IN THE COMPUTATION OF LINE 19

08-24-22

18:54

TIME:

PAGE:

Plan Year	IDIS Project	IDIS Activity	Voucher Number	Activity Name	Matrix Code	National Objective	Drawn Amount
2020	9	1853	6666346	County Libraries - Fillmore Library Expansion	03E	LMA	\$146,401.67
					03E	Matrix Code	\$146,401.67
2020	9	1859	6619912	Saticoy Sanitary District - Waste Water Treatment Plant Rehabilitation	03H	LWA	\$106,443.21
2020	9	1859	6635776	Saticoy Sanitary District - Waste Water Treatment Plant Rehabilitation	03H	LMA	\$110,884.10
					03H	Matrix Code	\$217,327.31
2021	11	1873	6611577	FILLMORE - Fire Engine Replacement	030	LMA	\$55,862,78
					030	Matrix Code	\$55,862.78
2021	6	1882	6575572	SPIRIT of Santa Paula - Homeless Services	03T	LMC	\$37,732.94
2021	6	1882	6585063	SPIRIT of Santa Paula - Homeless Services	03T	LMC	\$29,540.06
2021	6	1884	6575572	Turning Point Foundation - Our Place Safe Haven Shelter	03T	LMC	\$12,566.00
2021	6	1884	6611577	Turning Point Foundation - Our Place Safe Haven Shelter	03T	LMC	\$12,434.00
2021	9	1881	6567723	Peoples' Self-Help Housing - El Patio	03T	LMC	\$5,713.15
2021	9	1881	6599288	Peoples' Self-Help Housing - El Patio	03T	LMC	\$3,255.45
2021	9	1881	6635776	Peoples' Self-Help Housing - El Patio	03T	LMC	\$9,192.02
2021	9	1881	6666346	Peoples' Self-Help Housing - El Patio	03T	LMC	\$11,839.38
					03T	Matrix Code	\$122,273.00
2021	8	1871	6611577	Big Brothers Big Sisters - Fillmore	05D	LMC	\$10,547.55
2021	8	1871	6647336	Big Brothers Big Sisters - Fillmore	050	LMC	\$6,223.95
2021	8	1871	6666346	Big Brothers Big Sisters - Fillmore	05D	LMC	\$6,819.37
2021	8	1879	6619912	One Step A La Vez - One Step Home	050	LMC	\$25,000.00
					05D	Matrix Code	\$48,590.87
2021	9	1878	6611577	MICOP - DV Education	05G	LMC	\$10,521.41
2021	9	1878	6656706	MICOP - DV Education	05G	LMC	\$19,478.59
					050	Matrix Code	\$30,000.00
2021	9	1872	6575572	CATHOLIC CHARITIES MOORPARK	052	LMC	\$6,030.04
2021	9	1872	6635776	CATHOLIC CHARITIES MOORPARK	052	LMC	\$4,968.96
2021	9	1872	6647336	CATHOLIC CHARITIES MOORPARK	052	LMC	\$5,564.20
2021	9	1872	6666346	CATHOLIC CHARITIES MOORPARK	052	LMC	\$3,436.80
					05Z	Matrix Code	\$20,000.00
2021	4	1874	6552159	PORT HUENEME - Code Enforcement	15	LWA	\$4,473.00
2021	4	1874	6611577	PORT HUENEME - Code Enforcement	15	LMA	\$9,203.50
2021	4	1874	6619912	PORT HUENEME - Code Enforcement	15	LWA	\$4,675.50
2021	4	1874	6635776	PORT HUENEME - Code Enforcement	15	LMA	\$1,870.20
2021	4	1874	6647336	PORT HUENEME - Code Enforcement	15	LMA	\$2,441.65
2021	4	1874	6656706	PORT HUENEME - Code Enforcement	15	LMA	\$2,026.05
2021	4	1874	6666346	PORT HUENEME - Code Enforcement	15	LMA	\$1,662.40
					15	Matrix Code	\$26,352.30
2020	3	1862	6546845	WEV - SET Program	18C	LMC	\$3,625.00
2020	3	1862	6575572	WEV - SET Program	18C	LMC	\$10,200.00
2020	3	1862	6611805	WEV - SET Program	18C	LMC	\$9,400.00
					18C	Matrix Code	\$23,225.00
Total						_	9690,032,93

LINE 27 DETAIL: ACTIVITIES INCLUDED IN THE COMPUTATION OF LINE 27

Plan Year	IDIS Project	IDIS Activity	Voucher Number	Activity to prevent, prepare for and respor to Coronaviru	rd Activity Name	Grant Number	Fund Type	Matrix Code	National Objective	Drawn Amount
2021	6	1882	6575572	No	SPIRIT of Santa Paula - Homeless Services	B21UC060507	PI	03T	LMC	\$37,732.94
2021	6	1882	6585063	No	SPIRIT of Santa Paula - Homeless Services	B21UC060507	PI	03T	LMC	\$29,540.06
2021	6	1884	6575572	No	Turning Point Foundation - Our Place Safe Haven Shelter	B21UC060507	PI	03T	LMC	\$12,566.00
2021	6	1884	6611577	No	Turning Point Foundation - Our Place Safe Haven Shelter	B21UC060507	PI	03T	LMC	\$12,434.00
2021	9	1881	6567723	No	Peoples' Self-Help Housing - El Patio	B21UC060507	PI	03T	LMC	\$5,713.15
2021	9	1881	6599288	No	Peoples' Self-Help Housing - El Patio	B21UC060507	PI	03T	LMC	\$3,255.45
2021	9	1881	6635776	No	Peoples' Self-Help Housing - El Patio	B21UC060507	EN	03T	LMC	\$9,192.02
2021	9	1881	6666346	No	Peoples' Self-Help Housing - El Patio	B21UC060507	EN	03T	LMC	\$11,839.38
								03T	Matrix Code	\$122,273.00
2021	8	1871	6611577	No	Big Brothers Big Sisters - Fillmore	B21UC060507	PI	05D	LMC	\$10,547.55



Office of Community Planning and Development U.S. Department of Housing and Urban Development Integrated Disbursement and Information System PR26 - CD86 Financial Summary Report

Program Year 2021
VENTURA COUNTY, CA

08-24-22

18:54

TIME:

PAGE:

Plan Year	IDIS Project	IDIS Activity	Voucher Number	Activity to prevent, prepare fo and respo to	W. Anthrita Name	Grant Number	Fund Type	Matrix Code	National Objective	
				Coronavir	us					Drawn Amount
2021	8	1871	6647336	No	Big Brothers Big Sisters - Fillmore	B21UC060507	EN	050	LMC	\$5,436.13
2021	8	1871	6647336	No	Big Brothers Big Sisters - Fillmore	B21UC060507	PI	050	LMC	\$787.82
2021	8	1871	6666346	No	Big Brothers Big Sisters - Fillmore	B21UC060507	EN	050	LMC	\$1,555.83
2021	8	1871	6666346	No	Big Brothers Big Sisters - Fillmore	B21UC060507	Pf	050	LMC	\$5,263.54
2021	8	1879	6619912	No	One Step A La Vez - One Step Home	B21UC060507	Pf	050	LMC	\$25,000.00
								05D	Matrix Code	\$48,590.87
2021	9	1878	6611577	No	MICOP - DV Education	B21UC060507	PI	05G	LMC	\$10,521.41
2021	9	1878	6656706	No	MICOP - DV Education	B21UC060507	EN	05G	LMC	\$19,478.59
								053	Matrix Code	\$30,000.00
2021	9	1872	6575572	No	CATHOLIC CHARITIES MOORPARK	B21UC060507	PI	05Z	LMC	\$6,030.04
2021	9	1872	6635776	No	CATHOLIC CHARITIES MOORPARK	B21UC060607	EN	05Z	LMC	\$4,968.96
2021	9	1872	6647336	No	CATHOLIC CHARITIES MOORPARK	B21UC060507	EN	05Z	LMC	\$5,564.20
2021	9	1872	6666346	No	CATHOLIC CHARITIES MOORPARK	B21UC060607	EN	05Z	LMC	\$3,436.80
								05Z	Matrix Code	\$20,000.00
				No	Activity to prevent, prepare for, and respond to Coronavirus				_	\$220,863.87
Total									_	\$220,863,87

LINE 37 DETAIL: ACTIVITIES INCLUDED IN THE COMPUTATION OF LINE 37

Plan Year	IDIS Project	IDIS Activity	Voucher Number	Activity Name	Matrix Code	National Objective	Drawn Amount
2021	13	1869	6599288	COUNTY - CDBS Program Admin	21A		\$192,616.30
2021	13	1869	6656706	COUNTY - CDBG Program Admin	21A	_	\$85,822.70
					21A	Matrix Code	\$278,439.00
2021	13	1877	6599288	Housing Right Center - Fair Housing Program	21D	_	\$22,293.00
					21D	Matrix Code	\$22,293.00
Total						_	\$300,732.00

CDBG-CV Financial Summary Report

JAMENT DE	Office of Community Planning and Development	DATE:	08-24-22
Stall by the	U.S. Department of Housing and Urban Development	TIME:	18:57
No. 11 Miles	Integrated Disbursement and Information System	PAGE:	1
S * illilli * E	PR26 - CDBG-CV Financial Summary Report		
	VENTURA COUNTY, CA		
Span DERENO.			

PART I: SUMMARY OF CDBG-CV RESOURCES	
01 CDBG-CV GRANT	2,318,499.00
02 FUNDS RETURNED TO THE LINE-OF-CREDIT	0.00
03 FUNDS RETURNED TO THE LOCAL CDBG ACCOUNT	0.00
04 TOTAL AVAILABLE (SUM, LINES 01-03)	2,318,499.00
PART II: SUMMARY OF CDBG-CV EXPENDITURES	
05 DISBURSEMENTS OTHER THAN SECTION 108 REPAYMENTS AND PLANNING/ADMINISTRATION	381,400.00
06 DISBURSED IN IDIS FOR PLANNING/ADMINISTRATION	51,100.09
07 DISBURSED IN IDIS FOR SECTION 108 REPAYMENTS	0.00
08 TOTAL EXPENDITURES (SUM, LINES 05 - 07)	432,500.09
09 UNEXPENDED BALANCE (LINE 04 - LINE8)	1,885,998.91
PART III: LOWMOD BENEFIT FOR THE CDBG-CV GRANT	
10 EXPENDED FOR LOW/MOD HOUSING IN SPECIAL AREAS	0.00
11 EXPENDED FOR LOW/MOD MULTI-UNIT HOUSING	0.00
12 DISBURSED FOR OTHER LOW/MOD ACTIVITIES	381,400.00
13 TOTAL LOW/MOD CREDIT (SUM, LINES 10 - 12)	381,400.00
14 AMOUNT SUBJECT TO LOW/MOD BENEFIT (LINE 05)	381,400.00
15 PERCENT LOW/MOD CREDIT (LINE 13/LINE 14)	100.00%
PART IV: PUBLIC SERVICE (PS) CALCULATIONS	
16 DISBURSED IN IDIS FOR PUBLIC SERVICES	381,400.00
17 CDBG-CV GRANT	2,318,499.00
18 PERCENT OF FUNDS DISBURSED FOR PS ACTIVITIES (LINE 16/LINE 17)	16.45%
PART V: PLANNING AND ADMINISTRATION (PA) CAP	
19 DISBURSED IN IDIS FOR PLANNING/ADMINISTRATION	51,100.09
20 CDBG-CV GRANT	2,318,499.00
21 PERCENT OF FUNDS DISBURSED FOR PA ACTIVITIES (LINE 19/LINE 20)	2.20%



Office of Community Planning and Development U.S. Department of Housing and Urban Development Integrated Disbursement and Information System PR26 - CDBG-CV Financial Summary Report VENTURA COUNTY, CA

DATE: 08-24-22 TIME: 18:57 PAGE: 2

LINE 10 DETAIL: ACTIVITIES TO CONSIDER IN DETERMINING THE AMOUNT TO ENTER ON LINE 10

Report returned no data.

LINE 11 DETAIL: ACTIVITIES TO CONSIDER IN DETERMINING THE AMOUNT TO ENTER ON LINE 11

Report returned no data.

LINE 12 DETAIL: ACTIVITIES INCLUDED IN THE COMPUTATION OF LINE 12

Plan Year	IDIS Project	IDIS Activity	Voucher Number	Activity Name	Matrix Code	National Objective	Drawn Amount
2020	12	1865	6484227	National Health Foundation - Project Homekey Recuperative Care ADC	03T	LMC	\$34,695.28
			6500869	National Health Foundation - Project Homekey Recuperative Care ADC	03T	LMC	\$34,695.28
			6512903	National Health Foundation - Project Homekey Recuperative Care ADC	03T	LMC	\$21,385.90
			6521745	National Health Foundation - Project Homekey Recuperative Care ADC	03T	LMC	\$41,100.30
			6532499	National Health Foundation - Project Homekey Recuperative Care ADC	03T	LMC	\$49,697.30
			6556494	National Health Foundation - Project Homekey Recuperative Care ADC	03T	LMC	\$34,317.41
			6575625	National Health Foundation - Project Homekey Recuperative Care ADC	03T	LMC	\$78,580.41
			6594446	National Health Foundation - Project Homekey Recuperative Care ADC	03T	LMC	\$33,448.88
			6610098	National Health Foundation - Project Homekey Recuperative Care ADC	03T	LMC	\$53,479.24
Total							\$381,400.00

LINE 16 DETAIL: ACTIVITIES INCLUDED IN THE COMPUTATION OF LINE 16

Plan Year	IDIS Project	IDIS Activity	Voucher Number	Activity Name	Matrix Code	National Objective	Drawn Amount
2020	12	1865	6484227	National Health Foundation - Project Homekey Recuperative Care ADC	03T	LMC	\$34,695.28
			6500869	National Health Foundation - Project Homekey Recuperative Care ADC	03T	LMC	\$34,695.28
			6512903	National Health Foundation - Project Homekey Recuperative Care ADC	03T	LMC	\$21,385.90
			6521745	National Health Foundation - Project Homekey Recuperative Care ADC	03T	LMC	\$41,100.30
			6532499	National Health Foundation - Project Homekey Recuperative Care ADC	03T	LMC	\$49,697.30
			6556494	National Health Foundation - Project Homekey Recuperative Care ADC	03T	LMC	\$34,317.41
			6575625	National Health Foundation - Project Homekey Recuperative Care ADC	03T	LMC	\$78,580.41
			6594446	National Health Foundation - Project Homekey Recuperative Care ADC	03T	LMC	\$33,448.88
			6610098	National Health Foundation - Project Homekey Recuperative Care ADC	03T	LMC	\$53,479.24
Total							\$381,400.00

LINE 19 DETAIL: ACTIVITIES INCLUDED IN THE COMPUTATION OF LINE 19

Plan Year	IDIS Project	IDIS Activity	Voucher Number	Activity Name	Matrix Code	National Objective	Drawn Amount
2020	14	1866	6484227	National Health Foundation - Project Homekey Recuperative Care PAC	21B		\$3,396.56
			6500869	National Health Foundation - Project Homekey Recuperative Care PAC	21B		\$3,396.56
			6575625	National Health Foundation - Project Homekey Recuperative Care PAC	21B		\$7,810.79
			6594446	National Health Foundation - Project Homekey Recuperative Care PAC	21B		\$3,343.53
			6610098	National Health Foundation - Project Homekey Recuperative Care PAC	21B		\$19,442.56
		1867	6605918	COUNTY - CDBG-CV Program Admin	21A		\$13,710.09
Total							\$51,100.09

HOME Annual Performance

Annual Performance Report

OMB Approval No. 2506-0171

(exp. 08/31/2009)

Date Submitted (mm/dd/yyyy)

9/9/2022

HOME Program

Submit this form on or before December 31.

Send one copy to the appropriate HUD Field Office and one copy to:

- D- 7470 454 7th Ct--- CW W----- D C 20440

U.S. Department of Housing and Urban Development Office of Community Planning and Development

Public reporting burden for this collection of information is estimated to average 2.5 hours per response, including the time for reviewing instructions, searching existing data sources, gathering and maintaining the data needed, and completing and reviewing the collection of information. This agency may not conduct or sponsor, and a person is not required to respond to, a collection of information unless that collection displays a valid OMB control number.

The HOME statute imposes a significant number of data collection and reporting requirements. This includes information on assisted properties, on the owners or tenants of the properties, and on other programmatic areas. The information will be used: 1) to assist HOME participants in managing their programs; 2) to track performance of participants in meeting fund commitment and expenditure deadlines; 3) to permit HUD to determine whether each participant meets the HOME statutory income targeting and affordability requirements; and 4) to permit HUD to determine compliance with other statutory and regulatory program requirements. This data collection is authorized under Title II of the Cranston-Gonzalez National Affordable Housing Act or related authorities. Access to Federal grant funds is contingent on the reporting of certain project-specific data elements. Records of information collected will be maintained by the recipients of the assistance. Information on activities and expenditures of grant funds is public information and is generally available for disclosure. Recipients are responsible for ensuring confidentiality when public disclosure is not required.

This form is intended to collect numeric data to be aggregated nationally as a complement to data collected through the Cash and Management Information (C/MI) System. Participants should enter the reporting period in the first block. The reporting period is October 1 to September 30. Instructions are included for each section if further explanation is needed.

Starting

This report is for period (mm/dd/yyyy)

Ending

HOME Program, Km /1/6, 451	/m sue	et, a.w	., wasnington L	J.G. 2041	10	0-01-200	21 09	-30-2022			
Part I Participant Identific	cation										
Participant Number		2. Par	ticipant Name								
M-21-DC-08-0540			\	/entura (County (Pa	rticipati	ng Jurisdiction/l	HOME Conso	rtium)		
Name of Person completing this	report										
Christy Madden							ne Number (Includ i4-2679	le Area Code)			
5. Address					6. C	ity			7. Stat	le	8. Zip Code
800 South Victoria Avenue L#	1940				V	/entura			CA		93009
Part II Program Income											
Enter the following program in generated; in block 3, enter the										ing; in block	2, enter the amour
Balance on hand at Beginning			ived during		amount exp			expended for Te			on hand at end of
of Reporting Period	Repo	orting Pe	mod	dunn	g Reporting	Period	Based R	ental Assistano	e	Reportir	ng Period (1 + 2 - 3) = 6
\$55,649.80			\$15,000.00		\$70,649.8				\$0		\$0.00
Part III Minority Business In the table below, indicate the									ng perio	od.	
							Minority 8	Business Ent	terprise	s (MBE)	
			a. Total	N.	. Alaskan lative or America Indian	n	c. Asian or Pacific Islande	d. Black Non- Hispani		Hispanic	f. White Non-Hispanic
A. Contracts 1. Number			2		0		0	0		0	2
2. Dollar Amount			\$47,658,41	16	\$0		\$0	\$0		\$0	47,658,416
B. Sub-Contracts 1. Number			47		0		0	0		3	44
2. Dollar Amount			\$26,978,63	38	\$0		\$0	\$0	\$1	,303,550	\$25,675,088
			a. Tot	tal E	. Women lusiness interprises WBE)	,	c. Male				
C. Contracts 1. Number			2		0		2				
Dollar Amount			\$47,658,41	10	0	_	\$47,658,416				
			\$47,656,41	10	0	_	0 0	-			
D. Sub-Contracts 1. Number			47		3		44				
Number Dollar Amounts			\$26,978,63	18	\$2,153,60	na.	\$24,825,034	-			
Z. Dollar Amounts			\$20,810,03	70	φ2, 100,0l	U-4	g24,020,034				

Part IV Minority Owners of Rental Property
In the table below, indicate the number of HOME assisted rental property owners and the total dollar amount of HOME funds in these rental properties assisted during the reporting period.

	a. Total	Total b. Alaskan Native c. Asian or d. Black or American Indian Pacific Islander Non-Hispanic		e. Hispanic	f. White Non-Hispanic	
1. Number	0	0	0	0	0	0
2. Dollar Amount	0	0	0	0	0	0

Part V Relocation and Real Property Acquisition
Indicate the number of persons displaced, the cost of relocation payments, the number of percels acquired, and the cost of acquisition. The data provided should reflect only displacements and acquisitions occurring during the reporting period.

		a. Number	b. Cost			
Parcels Acquired _0_ 1. Parcels Acquired	cels Acquired	0	0			
Businesses Displaced _0_ \(\text{D} \)2. Displaced Businesses Displaced	Businesses	0	0			
 Nonprofit Organizations Displa Nonprofit Organizations Displaced Nonprofit Organizations Displaced 	ced _0_ 3.	0	0			
 Households Temporarily Relocated, r _0_□4. Households Temporarily R Displaced Households Temporarily Relocated, n 	elocated, not	0	0			
			Minority Business I	Enterprises (MBE)		f. White
Households Displaced	a. Total	b. Alaskan Native or American Indian	a. Asian or Pacific Islander	d. Black Non-Hispanic	e. Hispanic	Non-Hispani
5. Households Displaced - Number	0	0	0	0	0	0
6. Households Displaced - Cost	0	0	0	0	0	

page 2 of 2 form HUD-40107 (11/92)

Name of Project	Project Number	Amount of Contract	Amount of Subcontrast	Type of Trade	Racial/Ethnic Code	MBE/WBE	Name of Contractor	City of Contractor	County of Contractor
Pegale's Place	1886	\$ 24,473,586.00		1			People's Self-Help Housing	Son Luis Obispo	Sen Lais Obispo
regale's Place	1885		\$ 305,075,00	1			Acoustical Concrete	Camarillo	Ventara
eagle's Place	1885		5 48,200,00	9			Advanced Geotechnical LLC	Camarillo	Ventura
eggle's Place	1886		\$ 600,475.00	1			All American Roofing Inc.	Oxnard	Ventura
eggle's Place	1886		\$ 13,625.00				Bethel Engineering & Consulting LLC	Sonta Maria	Santa Barbara
rapie's Place	1886		\$ 567,392.94	1			Bill Morris Contracting Inc.	Ventura	Ventura
eagle's Place	1886		\$ 397,138.00	1			California Solar Integrators Inc.	Los Angeles	Las Angeles
egale's Place	1886		\$ 813,130.00	-	+		Centerline Wood Products	Adelanto	San Bernardino
exple's Place	1886		\$ 141,868.00				Central Coast Playgrounds	Orout	Santa Barbara
exple's Place	1886		\$ 42,665.00	4			0.6 Special Inspections	Thousand Daks	Ventura
esple's Flace	1885		\$ 299,850,00	1	A	MIN	Efren Fajarde Fainting	Senta Berbaro	Santa Barbara
eagle's Flace	1886		5 1,243,525,00	1			Gordon Taylor Flumbing	Simi Valley	Ventura
eggle's Flace	1886		5 3,756,615.00	1			Grant Construction Services	Sen Luis Obispo	San Lab Obbpe
eagle's Flace	1886		5 199,171,65	- i			GW Serfaces	Ventura	Venture
eggle's Place	1886		5 906,700.00		A	MISC	Hernander Orywall	Sonta Maria	Senta Barbara
eggle's Place	1885		\$ 897,790,00	- i		8100	Kaiser Air Conditioning	Oxnard	Ownerd
eggle's Place	1886		5 89,990.00				MJM Communications & Fire Inc.	Calabasas	Las Angoles
eggle's Place	1886		\$ 370,153.48				Performance Glass 805	Ventura	Ventura
eggle's Place	1886		\$ 189,758.00				Plowbay Landscapes	Ventura	Ventura
rapie's Place	1886		\$ 842,560.00				San Joaquin Door & Supply	Vertura	Ventura
ragier's Place	1886		S 1,489,862.00			WW	Stort Construction & Electrical Systems Inc.	Carnarilie	Ventura
	1886		\$ 417,250.00		1	m(R)			
esple's Place				-			Templeton Floors	Templeton	San Lais Obispe
esple's Place	1886		\$ 652,894.00				TLFab LP	Anahoire	Orange
esple's Flace	1886		\$ 2,098,823.55				Tano Enterprises Corp.	Oxeard	Ventara
easie's Flece	1886		5 137,645,00	1			TruTeam U.C	Valencia	Los Angeles
regie's Place	1886		\$ 141,197.46	1			Warehouse Discount Center	Moorpark	Ventara
an Pedro Affordable Homeownership	1863		\$ 3,995.00	1			Bay Alarm Company	Ventura	Ventura
an Redro Affordable Homeownership	1863		\$ 5,100.00	1			Call Western Overhead Door	Ventura	Ventura
an Pedra Affordable Homeownership	1863		\$ 46,186.00	1			Flooring 101	Oxnard	Ventura
an Redto Affordable Homeownership	1863		\$ 10,500.00	1			NV Wall Specialists	Valencia	Las Angeles
an Pedra Affordable Homeownership	1863		\$ 17,024.00	1			Pavement Recycling Systems	Santa Paula	Ventura
an Pedira Affondable Homeownership	1863		\$ 15,354.00	1			Progressive Insultaion	Chatoworth	Las Angeles
an Pedra Affordable Homeownership	1863		\$ 4,560,00	- 1	4		Quality Grading and Paving	Vertura	Ventura
an Pedra Affontable Homeownership	1863		\$ 4,000.00				Sure Flow Rain Gutters	Vertura	Ventura
an Pedro Affondable Homeownership	1863		\$ 18,000,00	- 1			Valley View Landscapting	Oward	Ventura
Vestview Village, Phase II	1887	\$ 23,184,830,00		1			Cannon Constructors	Son Diego	San Diego
Vestylew Village, Phase II	1887		\$ 594,707.00	1		Wat	Afahori	Lake Elsisore	Piverside
Vestview Village, Phase II	1887		\$ 525,288,00	- i		11-25	Center Class	Vertigas	Ventara
Vestview Village, Phase II	1887		\$ 505,280.00				Davar	Vertions	Venture
Westview Villaga, Phase II	1887		\$ 482,980.00				Judgen Builders Inc	Vertura	Ventura
Vestview Village, Phase II	1887		\$ 880,677.00	- i			Mountain West	Camarilo	Ventura
Vestview Village, Phase II	1887		\$ 1,423,380.00				Plumbing Solutions	Rancho Santa Vancanta	Overage
Westview Village, Phase II	1887		\$ 103,000.00			MISE	Precision Engineer	Highland	San Bornadino
Westview Villaga, Phase II	1887		\$ 2,029,090,00	1	1		Scott and Sons	Vertura	Ventura
Vestview Villaga, Phase II	1887		\$ 3,401,081.00	i			Skyline Framing	Simi Valley	Ventura
Vestview Village, Phase II	1887		\$ 409,275.00				So Cal Media	Disi	Ventura
Vestylew Village, Phase II	1887		\$ 244,971.00	- i			Standard Demoition	Setatory	Ventura
Vectview Village, Phase II Vectview Village, Phase II	1887		\$ 60,000.00		_		VonTerra	Oxnard	Ventura
	1887	_	5 69,000.00		_	Was			
Vestview Village, Phase II				•		Wate	Los Angeles Housing Compliance	Los Angeles	Los Angeles
	fotal	MBE	MR						
tumber of Contracts			D					Total VC	4
resunt of Contracts	3 47,658,436.00	5 .	5 .				Contractors	29	
lamber of Sebcontracts	43	3	3				Percentage of Contractors	59.2%	J.
Amount of Subcontracts	5 26,978,637.98	\$ 1,303,550,00	\$ 2,153,604,00						
Type of Trade Code		1		/Ethnic Codes					
eve Construction	1	-	White		1				
distantial Rehab	2	1	Black or African Art	encan	2				
epair .	3	1	Axiae		1				
ervice	- 4		Americae Indiae/A		4				
reject Mgnrt	S			her Pacific Islander	S S				
rofessional	- 6	1	Hispanic		2				
esant Services	7	1	Not Hispanic		b				
facation/Training	8	1	Na single race/ethnic	code reported.					
rch /Engineering/Approisal	- 9	1							
ther	- 0	1							

HOME Match Report

U.S. Department of Housing and Urban Development Office of Community Planning and Development

OMB Approval No. 2506-0171 (exp. 08/31/2009)

Part I Participant Identification						Match Contributions Federal Fiscal Year	
 Participant No. (assigned by HUD) M-21-DC-06-0540 	Name of the Par Ventura	ticipating Jurisdiction County				ntact (person completi ty Madden	ng this report)
 Street Address of the Participating Juri 800 S. Victoria Avenue, L# 						hone number (include : 554-2679	area code)
6. City Ventura	7. State CA		8. Zip Code 93009				
Part II Fiscal Year Summary							
Excess match from prior Fe	deral fiscal year	(1992 thru 9/3	0/2020)		\$21	1,053,693.38	
Match Contributed during c	urrent Federal fiscal yea	ar (see Part III.9.)				\$35,716.13	
 Total match available for co 	rrent Federal fiscal yea	r (line 1 + line 2)					\$21,089,409.51
 Match liability for current Fe 	deral fiscal year						\$0
Excess match carried over	to next Federal fiscal ye	ar (line 3 minus line	4)				\$21,089,409.51
Part III Match Contribution for the Fede	ral Fiscal Year						,,
Project No or 2. Date of Contribution	Cash (non- federal sources)	Foregone Taxes, Fees, Charges	5. Appraised Land/Real Property	Required Infrastructure	Site Preparati Constructio materials, Donated lab	n	ing 9. Total Match
People's Place 3/3/2022	35,716.13						35,716.13

form HUD-40107-A (12/94)

Per the HUD memo dated 9/27/2021 "Additional Revision, and Extension of December 2020 and April 2020 Memorandum - Availability of Waivers and Suspensions of the HOME Program Requirements in Response to COVID-19 Pandemic", the waiver of match requirements for FY2022 (10/1/2021 - 9/30/2022) was waived.

HOME Contractor: People's Place L.P., a California limited partnership
HOME Contract # : 1886

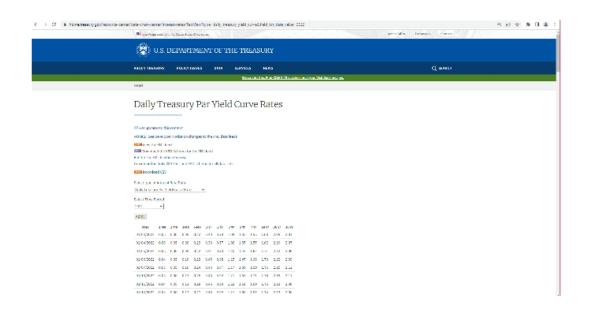
http://www.federalreserve.gov/releases/h15/current/

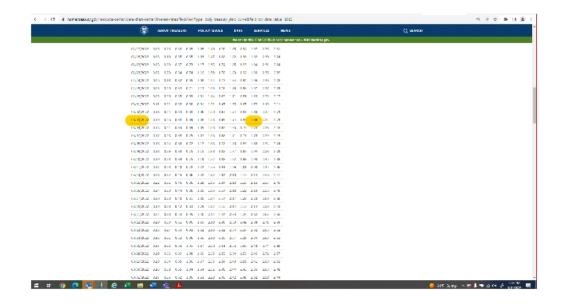
Deferred Payment BMIR, principal and interest due at term

Loan Amount	Market interest rate (10-year T-bill) (%)		Program Grant Interest rate (%)	Term (years)	Market return	Expected return	Yield foregone	Present discounted value of yield foregone = Match Contribution
\$380,000.00	1.86	3	0	55	\$5,168,036.03	\$380,000.00	\$4,788,036.03	\$352,059.02

The present discounted value of yield foregone was multiplied by the percentage of county HOME-assisted units at the property (7 of the 69 units) to determine the final HOME eligible match of \$35,716.13.

REV. 1/30/04 8/29/2022





Public Posting - VC Star ÿ Vida

Published in Ventura County Star on September 1, 2022

9/13/22, 12:48 PM

Public Notices | California News Publishers Association

Public Notice

 \times

Location

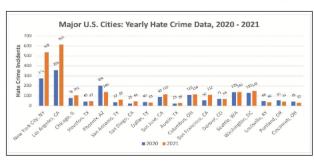
Ventura County,

Notice Text

NOTICE OF DOCUMENT AVAILABILITY COUNTY OF VENTURA DRAFT FY 2021-22 CONSOLIDATED ANNUAL PERFORMANCE AND EVALUATION REPORT FOR CDBG & HOME FUNDED ACTIVITIES The County of Ventura has prepared the FY 2021-22 Consolidated Annual Performance and Evaluation Report (CAPER) in accordance with requirements of the Department of Housing and Urban Development (HUD). The CAPER covers activities funded during the period of July 1, 2021, through June 30, 2022, through the Community Development Block Grant (CDBG) Urban County Entitlement Program and the HOME Investment Partnerships Program (HOME). HUD uses this report to assess implementation of the 2020-24 Consolidated Plan goals and FY 2021-22 Annual Action Plan activities, which provide maximum benefit to low-moderate income persons. Activities funded included housing rehabilitation and construction, public facilities improvements, fair housing, and other public services located in the cities of Fillmore, Moorpark, Ojai, Port Hueneme, and Santa Paula and within the unincorporated areas of Ventura County. HOME funds serve these communities as well as Camarillo, Thousand Oaks and Simi Valley. The CAPER will be available for review beginning September 1, 2022, online at https://www.ventura.org/countyexecutive-office/community-development/hud-plans-reports/. All comments on the CAPER should be directed to Community Development at the County Executive Office, 800 S. Victoria Avenue, Admin Bldg 4th floor, Ventura, CA 93009, (805) 654-2251 (for relay services dial 711 or (866) 660-4288) or via e-mail to Community.Development@ventura.org no later than 5 PM, September 16, 2022. If you require translation services of the CAPER, please email community.development@ventura.org. Publish: September 1, 2022 Ad#5390948

1/1 https://www.capublicnotice.com

New Anti Hate Initiative...



By Jenny Manrique

Hate crimes and hate-related incidents have been on the rise in recent years, prompting fear and anger across communities. But according to experts and civil rights advocates more public engagement - not increased policing - is key to addressing the issue

And, they say, raising public awareness is a critical step toward individual and communal healing.

"Hate doesn't happen in a vacuum," says Becky L. Monroe with the California Civil Rights Department. "If we're truly going to address hate incidents and hate crimes, we have to enforce all of our civil rights protections."

Monroe, among a panel of speakers during a media briefing hosted by Ethnic Media Services, referenced her former mentor at the Department of Justice, Ron Wakabayashi, whose family was among some 120,000 Japanese Americans sent to concentration camps during WWII.

"He used to say: 'There is a reason for hope, and that reason is actually in all the people who are targeted for hate.' Many communities who had every reason to give up on this country refused to give up on the idea of making this a more just place for all."

In response to the rise in hate crimes and hate incidents, California's Civil Rights Department launching the California vs Hate initiative, a resource line and network to support victims, and to increase awareness around what is a hate crime and how to report them when they occur

California state and federal law define a hate crime as a criminal act targeting individuals on the basis of gender, race, nationality, religion or political affiliation.

A hate incident, on the other hand, is an action that, while motivated by hate, may not cross the line into criminality. Common examples include racist name calling or displaying hateful messaging

targeting protected groups.

Monroe says that while hate incidents may not technically be criminal acts, they can have a "devastating impact on the person and the community" being targeted.

And while there is ample data available on hate crimes, experts say the numbers are likely far from accurate.

look at the data that hate crimes are on the rise, but they are also underreported," Monroe explained. The FBI counts just over 8,000 hate crimes per year, notes Monroe, but the real number could be closer to 250.000.

The disparity is explained in part by the fact that many victims often do not see law enforcement as a safe or reliable option when it comes to reporting hate crimes. For Monroe, focusing on community-centered strategies will "help us to connect individuals with culturally competent resources and support."

state and local law enforcement agencies, which are not mandated to provide data on hate crimes to the FBI. In fact, 85% of law en-

forcement agencies serving juris dictions with over 100,000 people in California routinely report zero hate crimes in their area.

Nationwide, the majority of hate crimes continue to be perpetrated by white men, while the majority of victims are African American But in recent years there has been a spike in hate crimes targeting Asian Americans, Latinos, Mus lims, and Jews.

According to Stop AAPI Hate data, there have been 11,000 incidents of hate targeting the AAPI community since 2020. The majority have taken place in public spaces and have targeted largely women and elders.

Chinese, Korean, Japanese, Filipinos and Vietnamese Americans are among the groups most targeted, with 63% of cases involving verbal harassment, 16% physical assault, and 11% civil rights violations.

Stop AAPI Hate Director and Co-Founder Manjusha Kulkarni says the drivers behind these incidents vary, and so "a one-size fits all solution doesn't work." She added, "Policing is not going to be the answer. We need a comprehensive civil rights infrastructure all across the country."

Stop AAPI Hate is currently pushing two bills — SB 1161 and AB 2549 — in the California State Legislature to work with state officials in three core areas: civil rights, community safety, and educational equity.

Brian Levin with the Center for the Study of Hate and Extremism at Cal State-San Bernadino says rhetoric from elected officials and

media has helped fuel the uptick in hate crimes and hate incidents across the country.

"Anti-Latino hate crimes in 2018 were the highest in a decade because of the craven discussion on TV," noted Levin, adding that hate crimes targeting the LGBTQ community doubled in Los Angeles and rose 40% nationwide in that same year, with attacks becoming "more vicious and more violent.'

And while Levin agrees that non-carceral solutions are an important tool in addressing the rise in hate, he also notes that the

Justice Department currently proscutes fewer than 20% of referrals

For Sassana Yee, whose grandmother died after being brutal-ly beaten in San Francisco in 2019, healing has meant building cross-cultural connections between communities that often exist side by side.

"Her death has sparked in me an awareness to reach across cultural lines and develop friendships," said Yee, who advocates for what she calls transformational justice.

As part of her work, Yee led a month-long road trip around the country with 10 high schoolers:

half African American and half Chinese America

'We went to 16 cities to learn about each other's culture, history, and contributions to the U.S," she said. "We got to understand who we are as individuals and as a collective."

Last May, the legislature aproved renaming the playground where Sassana's grandmother, Yik Oi Huang, was attacked as Yik Oi Huang Peace and Friendship Park. "A black elder in the com suggested this name," noted Yee, "which is a very potent symbolic gesture of solidarity.'

NOTICE INVITING BIDS FOR

MANDALAY BAY BRIDGE NO. 52C0108, and EDISON CANAL BRIDGE NO.

OPTIONAL PRE-BID MEETING AND SITE VISIT. An op-tional pre-bid meeting will be held on Sep-tember 15, 2022 10:00 52C0095, LOCATED ON CHANNEL ISLANDS BOULEVARD .m. at the City Cour cil Chambers at City SPECIFICATION PREVAILING WA-GES. This Project is a "public work" subject to the requirements of Division 2, Part 7,

pyplanroom. public. Printe will also be

at City Hall for the

to the requirements of Division 2, Part 7, Chapter 1 of the Labor Code and Title 8, Division 1, Chapter 8 of the California Code?

The Contractor and all pay wages in accordance with the determination of the Director of the DIR. Copies of these rates are on file with the Project Coordinator at City Hall and will be made available to any interested party on request. They are also available at http://www.dir. ca.gov/Paublic-Works/.

NO. PW 18-61 FEDERAL. PROJECT NOS. BHLS-5129(069) AND BHLS-5129(070)

NOTICE IS HE-REBY GIVEN hat the City of Oxnard, California invites sealed Bids for the Mandalay Bay Brid-ge No. 52C0108, and Edison Canal Bridge No. 52C0095, located No. 52C0095, located on Channel Islands Boulevard. The City will receive such Bids at Oxnard City Hall, 300 West Third Street, Fourth Floor, Oxnard, California 93030, at-tention: City Clerk, until 2:00 p.m. on October 4, 2022. Ther-ewill be a public bid re will be a public bid opening immediately opening immediately afterwards at 305 West Third Street, First Floor, Oxnard, Califor-nia 93030 at the City Council Chambers.

ca.gov/Public-Works/ Prevailing-Wage.html. The Contractor sha-ill post a copy of the DIR's rates at each job site. This Project is subject to complian-ce monitoring and enforcement by the DIR. The Contractor shall furnish certified navroll proofs direct shall furnish certified payrol records directly to the Labor Commissioner. Contractors and all Subcontractors are not qualified to bid on, be listed in a Bid proposal, or engage in the performance of any contract for public work, as defined in Labor Code Sections 1720 through 1861, unless registered and qualified to perform public work pursuant to Labor Code Section 1725.5 at the time of Bid submission. SCOPE OF WORK. SCOPE OF WORK. The 2018 edition of the Standard Specifica-tions for Public Works Construction and the 2019 Errata No. 1 to the Standard Specifi-cation for Public Wor-ks Construction 2018 Edition (collectively the "Greenbook") is incorporated by this incorporated by this reference. As more specifically described in the Contract Do-cuments, the Project includes furnishing all cuments, the Project includes furnishing all necessary labor, ma-terials, equipment and other incidental and appurtenant Work to complete rehabilitation of the Channel Islands Boulevard Bridge (Bridge No. 52C-0108 Mandalay Bay – Federal Project # BHLS-5129(069) and Edison Canal Channel Bridge

stabs and remove and replace transition curb, gutter and sidewalk Work also includes adding lost riprap slo-pe protection, manbo-le cover adjustment, concrete rail repair and restriping pavement markings.

Bid submis BONDS. Each Bid must be accompanied by Bid security as des-cribed in the Instruc-tions to Bidders in the Contract Documents. Upon Contract award, the successful Bidder the successful Bidder shall provide both Pay-ment and Performance Bonds—each at 100% of the Contract Pri-ce—to the City Clerk or his or her designee in accordance with Greenbook Section 1-7.2 and the Con-tract December 3.7% Canal Channel Bridge (Bridge No. 52C-0095 (Bridge No. 52C-0095 Edison Canal – Fede-ral Project # BHLS-5129(070). Work will include milling the concrete deck, filling cracks, coating the bri-dge deck with concrete tract Documents. The Performance Bond shall include a oneoverlay, spall repair, replacement of joint small include a one-year warranty period. Bonds must be on the forms in the Contract Documents unless other forms meet all of the City's require-ments including that the Bond limit be au-tended to the contract. replacement of joint seals at hinges and repainting bridge rai-ling. Replace concrete barrier and sidewalk with new combination sidewalk/barrier and tubular hand railing. Construct structural concrete approaches slabs and remove and replace transition curb. tomatically increased tomatically increased if the Contract amount is increased after exe-cution of the Contract, and the City Attorney at his or her discretion approves the Sure-ty's form. Whenever Bonds are submitted for this Project, Bid-der must also submit

by California Con-tractors State License Board and a current City business license at the time of Contract award. purchasing copies of all Contract Docu-ments at CyberCopy's Plan Room, located at https://www.cyberco-pyplanroom.com/jobs/

> RETENTION. City shall withhold five percent (5%) of any progress payment as retention.

TRADE NAMES OR EQUALS. Re-quests to substitute an equivalent mate-rial, product, thing or service for a brand or trade name material product, thing or ser-vice must be made by written request sub-mitted no later than fifteen (15) Calendar Days following the award of Contract, Requests received after this time shall not be this time shall not be considered. Requests must clearly describe the product for which approval is requested, including all data ne-cessary to demonstrate acceptability.

LIQUIDATED DA-LIQUIDATED DA-MAGES. Contrac-tor must complete all Work within ninety (90) Working Days of the City's Notice to Proceed. There will be a \$3,500 assessment for each Calendar Day that Work remains in-complete beyond the complete beyond the Project completion deadline.

IRAN CONTRAC-TING ACT CERTI-FICATION. In ac-cordance with Public Contract Code Section Contract Code Section 2200 et seq., the City requires that any per-son that submits a bid or proposal or otherwi-se proposes to enter into or renew a con-tract with the City with respect to goods or services of one million dollars. (S. 1000 000) services of one million dollars (\$1,000,000) or more, certify at the time the bid is submi-tted or the contract is renewed, that the per-son is not identified on a list created pur-suant to subdivision (b) of Public Contract Code Section 2203 as a person eneagine in

Code Section 2203 as a person engaging in investment activities in Iran described in subdivision (a) of Public Contract Code Section 2202.5, or as a person described in subdivision (b) of Public Contract Code Section 2202.5, as applicable. The form of such Iran Contracting Certificate The form of such Iran Contracting Certificate is included with the bid package and must be signed and dated under penalty of perjury. Inquiries regarding this Notice Inviting bids may be directed to the Construction Pro ject Coordinator renee. hatcher @oxnard.org.

NOTICE INVITING BIDS FOR VENTURA BOULEVARD SIDEWALK IMPROVEMENT PROJECT SPECIFICATION NO. PW 18-48

5129(070)

NOTICE IS HE-REBY GIVEN that the City of Oxnard, California invites sea-California invites sea-led Bids for the Ventu-ra Boulevard Sidewalk Improvement Project Specification No. 18-48. The City will recei-ve such Bids at Oxnard ve such Bids at Oxnard City Hall, 300 West Third Street, Fourth Floor, Oxnard, Califor-nia 93030, attention: City Clerk, until 2:00 p.m. on October 3, 2022. There will be a public bid opening im-mediately afterwards at 305 West Third Street, First Floor, Ox-nard, California 93030 nard, California 93030 at the City Council Chambers.

SCOPE OF WORK.
The 2018 edition of the Standard Specifications for Public Works Construction and the 2019 Errata No. 1 to the Standard Specification for Public Works Construction 2018 Edition (Collectively the "Greenbook") is incorporated by this reference. As more specifically described in the Contract Documents, the Project in the Contract Do-cuments, the Project includes furnishing all necessary labor, ma-terials, equipment and other incidental and appurtenant Work for construction of new concrete sidewalk and parkway with lands parkway with lands-caping and irrigation system along Ventu-ra Blvd. from Rose Ave to Alvarado St. The Work includes the milling of existing asphalt concrete pave-ment; placement and compaction of asphalt rubberized concrete; excavation and reconsexcavation and recons-truction of a portion of street; concrete wor-ks; adjust utility co-vers to finished grade; installation of HDPE storm drain lines and appurtenant concrete structures; and traffic striping.

OBTAINING BID
DOCUMENTS. All
Bidders must be plan
holders of record to
submit a Bid to the
City, which entails
purchasing copies of
all Contract Documents at CyberCopy's
Plan Room, located at
thtps://www.wybercopyplanroom.com/jobs/
public. Printed copies
will also be available
at City Hall for the

will also be available at City Hall for the same price. PREVAILING WA-GES. This Project is a "public work" subject to the requirements of Division 2, Part 7, Chapter 1 of the Labor Code and Title 8, Division 1, Chapter 8 of the California Code of the California Code of Regulations ("CCR"). The Contractor and all pay wages in accordance with the determination of the Director of the DIR. Copies of these rates are on file with the Project Coordinator at City Hall and will be made available to any interested party on reguest. They are also wains the think of the Copies of these contracts of the Copies of these rates are on the with the Project Coordinator at City Hall and will be made available to any interested party on reguest. They are also wains be at http://www.dir. ca.gov/Public-Works/ cessary to demonst acceptability. LIQUIDATED DA-MAGES. Contrac-

enforcement by the DIR. The Contractor shall furnish certified payroll records direct-ly to the Labor Com-missioner. Contractor and all Submissioner. Contractor and all Subcontractors and all Subcontractors are not qualified to bid on, be listed in a Bid proposal, or engage in the performance of any contract for public work, as defined in Labor Code Sections 1720 through 1861, unless registered and qualified to perform public work pursuant

RONDS. Each Bid

must be accompanied by Bid security as des-cribed in the Instructions to Bidders in the Contract Documents.
Upon Contract Documents.
Upon Contract award,
the successful Bidder
shall provide both Payment and Performance
Bonds—each at 100%
of the Contract Price—to the City Clerk
or his or her decimen or his or her designee in accordance with his or het accordance with on the Bonds must be on the forms in the Contract Documents unless other forms meet all of the City's requirements including that the Bond limit be automatically increased if the Contract amount is increased after execution of the Contract. cution of the Contract and the City Attorney at his or her discretion at his or her discretion approves the Sure-approves the Sure-Bonds are submitted for this Project, Bid-der must also submit a photocopy of each Bond.

LICENSES. LICENSES. Each
Bidder shall possess
a valid Class A Contractor's license issued
by California Contractors State License
Board and a current
City business license at the time of Contract

RETENTION. The City shall withhold five percent (5%) of any progress payment as retention.

award.

TRADE NAMES OR EQUALS. Re-OR EQUALS. Re-quests to substitute an equivalent mate-rial, product, thing or service for a brand or trade name material, product, thing or ser-vice must be made by written request sub-mitted no later than fifteen (13). Calendar fifteen (15) Calendar Days following the award of Contract. Requests received after this time shall not be considered. Requests must clearly describe the product for which approval is requested, including all data ne-

MAGES. Contrac-tor must complete all Work within sixty (60) Working Days of the City's Notice to Pro-ceed. There will be a \$3,500 assessment for each Calendar Day that Work remains in-

NOTIFICACIÓN DE DISPONIBILIDAD DE DOCUMENTOS CONDADO DE VENTURA BORRADOR AÑO FISCAL 2021-22 INFORME ANUAL CONSOLIDADO DE DESEMPEÑO Y EVALUACIÓN PARA CDBG Y ACTIVIDADES SOLVENTADAS POR HOME

El Condado de Ventura ha preparado el Informe Consolidado de Desempeño y Evaluación Anual 2021-22 (CAPER, por sus siglas en inglés), de acuerdo con los requerimientos del Departamento de Vivienda y Desarrollo Urbano (HUD). El CAPER cubre las actividades solventadas durante el periodo del 1º de julio 2021 al 30 de junio 30 de 2022, por medio del Subsidio de Desarrollo Comunitario (CDBG) y Programa de Asociaciones de Inversión HOME. HUD utiliza este informe para evaluar la implementación de las metas del Plan Consolidado 2020-24 y las actividades del Plan de Acción Anual del año fiscal 2021-22, que brindan el máximo beneficio a las personas de ingresos bajos a moderados

Las actividades solventadas incluyen rehabilitación de vivienda y construcción, mejoramiento de instalaciones públicas, vivienda justa, y otros servicios públicos localizados en las ciudades de Fillmore, Moorpark, Ojai, Port Hueneme, y Santa Paula y dentro de las áreas no incorporadas del Condado de Ventura. Los fondos de HOME apoyan a estas comunidades, así como a Camarillo, Thousand Oaks y Simi Valley.

El CAPER estará disponible a partir del 1 de septiembre 2022 en https://www.ventura.org/ county-executive-office/community-development/hud-plans-reports/.

Todo comentario sobre el CAPER deberá ser dirigido por escrito a Community Development County Executive Office, 800 S. Victoria Ave. Edificio Administrativo, 4º Piso, Ventura CA 93009, (805) 654-2251, (para servicios de relevo en español, marque 711 o (800) 855-

In the Superior Court of the State of California

IN AND FOR THE COUNTY OF VENTURA
CERTIFICATE OF PUBLICATION

TYPE OF NOTICE

NOTIFICACIÓN DE DISPONIBILI-DAD DE DOCUMENTOS

STATE OF CALIFORNIA COUNTY OF VENTURA

Manuel Muñoz

hereby certify that Ventura County VIDA Newspaper, is a newspaper of general circulation within the provision of the Government Code of the State of California, printed and published in the County of Ventura, State of California; that I am the Principal Clerk of said newspaper; that the annexed clipping is a true printed copy and published in said newspaper on the following dates, to wit.

September 1, 2022

I certify under penalty of perjury that the foregoing is true and correct, at Oxnard, County of Ventura, State of California, on the

1st day of September 2022

Nucl Mung (Signature)

NOTIFICACIÓN DE DISPONIBILIDAD DE DOCUMENTOS CONDADO DE VENTURA BORRADOR AÑO FISCAL 2021-22

BORRADOR ANO FISCAL 2021-22 INFORME ANUAL CONSOLIDADO DE DESEMPEÑO Y EVALUACIÓN PARA CDBG Y ACTIVIDADES SOLVENTADAS POR HOME

El Condado de Ventura ha preparado el Informe Consolidado de Desempeño y Evaluación Anual 2021-22 (CAPER, por sus siglas en inglés), de acuerdo con los requerimientos del Departamento de Vivienda y Desarrollo Urbano (HUD). El CAPER cubre las actividades solventadas durante el periodo del 1º de julio 2021 al 30 de junio 30 de 2022, por medio del Subsidio de Desarrollo Comunitario (CDBG) y Programa de Asociaciones de Inversión HOME. HUD utiliza este informe para evaluar la implementación de las metas del Plan Consolidado 2020-24 y las actividades del Plan de Acción Anual del año fiscal 2021-22, que brindan el máximo beneficio a las personas de ingresos bajos a moderados.

Las actividades solventadas incluyen rehabilitación de vivienda y construcción, mejoramiento de instalaciones públicas, vivienda justa, y otros servicios públicos localizados en las ciudades de Fillmore, Moorpark, Ojai, Port Hueneme, y Santa Paula y dentro de las áreas no incorporadas del Condado de Ventura. Los fondos de HOME apoyan a estas comunidades, así como a Camarillo, Thousand Oaks y Simi Valley.

El CAPER estará disponible a partir del 1 de septiembre 2022 en https://www.ventura.org/county-executive-office/community-development/hud-plans-reports/.

Todo comentario sobre el CAPER deberá ser dirigido por escrito a Community Development County Executive Office, 800 S. Victoria Ave. Edificio Administrativo, 4º Piso, Ventura CA 93009, (805) 654-2251, (para servicios de relevo en español, marque 711 o (800) 855-3000), o por correo electrónico a Community.Development@ventura.org a más tardar a las 5 p.m. el 16 de septiembre 2022. Si requiere servicio de traducción del CAPER, por favor mande un correo electrónico a Community.Development@ventura.org

Published: VCVN September 01, 2022